DeWitt County, Texas



DeWitt County, Texas

Fiscal Year 2019 Adopted Budget For the period of October 1, 2018 through September 30, 2019

LGC 111.008 (d)(1)(A): This budget will raise more revenue from property taxes than last year's budget by an amount of \$2,694,439 which is a 14.44 percent increase from last year's budget. The property tax revenue to be raised from new property added to the tax roll this year is \$114,443.62.

The 2019 Fiscal Year Budget for DeWitt County was adopted by a record vote of 5-0, on September 10, 2018 with the following members of Commissioner's Court voting in favor: County Judge Daryl Fowler, Commissioner Precinct 1 Curtis Afflerbach, Commissioner Precinct 2 James B. Pilchiek, Sr., Commissioner Precinct 3 James Kaiser, Commissioner Precinct 4 Richard Randle, and the following voting in opposition: None

| | 2017 | 2018 |
|--|---------|---------|
| Property Tax Rate | 0.46937 | 0.46937 |
| Effective Tax Rate | 0.55391 | 0.41200 |
| Effective Maintenance & Operations Tax Rate: | 0.55381 | 0.41200 |
| Rollback Tax Rate | 0.59810 | 0.44494 |
| Debt Rate: | 0.00000 | 0.00000 |

TOTAL DEBT OBLIGATION FOR DE WITT COUNTY SECURED BY PROPERTY TAXES: \$0

Filed for Record This, the 10th day of 500 NATALIE CARSON, COUNT DeWitt County, Texas



DEWITT COUNTY COMMISSIONERS COURT



Curtis Afflerbach Commissioner 1 James B. Pilchiek , Sr. Commissioner 2 Daryl Fowler County Judge James Kaiser Commissioner 3 Richard Randle Commissioner 4

TABLE OF CONTENTS

| Budget Certificate | 1-2 |
|--|-------|
| Order Adopting the Budget | 3-4 |
| Order Adopting the Tax Rate | |
| Tax Rate History | 7 |
| 2018 Property Tax Levy | |
| Statement of 2018 Estimated Fund Balances | 10 |
| Statement of 2019 Estimated Fund Balances | 11 |
| 2019 Budgeted Appropriations | 12-13 |
| FY 2011 through FY 2018 Budgeted Appropriations. | 14-15 |
| Budget and Tax Policies | 16-17 |
| Budget Information | 18-23 |
| Description of Funds | |
| General Fund Revenues | 26-29 |
| General Fund Appropriations by Department | |
| County Judge | 30 |
| County Clerk | 31 |
| Veterans Services | 32 |
| Non-Departmental | 33 |
| County Court | 34 |
| District Court | 35 |
| District Clerk | 36 |
| Justice of the Peace, Precinct #1 | 37 |
| Justice of the Peace, Precinct #2 | 38 |
| Information Technology | 39 |
| Elections | 40 |
| County Auditor | 41 |
| County Treasurer | 42 |
| Tax Assessor / Collector | 43 |
| County Attorney | 44 |
| Annex Building | 45 |
| Courthouse Building | 46 |
| Jail Building | |
| Lawn and Yard Maintenance | 48 |
| Constable, Precinct #1 | 49 |
| Constable, Precinct #2 | 50 |
| Sheriff | 51 |
| Operation of Jail | 52 |
| Corrections | 53 |
| Other Protection | |
| Health, Welfare & Community Services | 55 |
| Agrilife Extension | |
| Total Appropriations for General Fund | 56-57 |

TABLE OF CONTENTS (Continued)

| Voting Equipment Fund | 58 |
|--|-------|
| Road and Bridge – General Fund | |
| Road and Bridge – Precinct #1 Fund | |
| Road and Bridge – Precinct #2 Fund | |
| Road and Bridge – Precinct #2 Fund | |
| Road and Bridge – Precinct #3 Fund | |
| County Transportation Infrastructure Fund Grant | |
| | |
| Special Road and Bridge Fund | |
| County Road and Flood Fund. | |
| Justice Court Security Fund | |
| Courthouse Project Fund | |
| Debt Service Fund | |
| Law Library Fund | |
| Records Management Fund | |
| County Clerk Records Management Fund | 76 |
| Courthouse Security Fund | |
| Justice Court Technology Fund | 78-79 |
| Health Department Fund | 80-81 |
| Certificate of Obligations, Series 2006 | 82 |
| County Clerk Records Archive Fund | |
| District Court Tech Fund/Archive Fee | |
| District Clerk Records Management Fund | 85 |
| County & District Court Technology Fund | |
| County Energy Transportation Reinvestment Zones | |
| District Attorney Pre-Trial Intervention Program | |
| 24 th Judicial District DA Fund | |
| Juvenile Probation Grant A - State Aid | |
| Juvenile Probation Fund | |
| County Buildings and Equipment Fund | |
| Indigent Health Care Fund | |
| County Attorney Pre-Trial Intervention Program | |
| North Cuero Watershed | |
| Grand Total Revenues and Appropriations | |
| Organizational Chart | |
| County Officials Directory | |
| | 100 |



BUDGET CERTIFICATE BUDGET OF DeWITT COUNTY, TEXAS

Budget Year – October 1, 2018 to September 30, 2019

THE STATE OF TEXAS

COUNTY OF DeWITT

Cuero, Texas

We, Daryl L. Fowler, County Judge and Carrie Rea, County Auditor of DeWitt County, Texas, do hereby certify that the attached is a true and correct copy of the 2019 Fiscal Year Budget for DeWitt County, Texas, as passed and approved by the Commissioners Court of said County on this, the 10th day of September 2018. The same appears on file in the office of the County Clerk of said County.

County Judge County Auditor

Natalie Carson County Clerk

SUBSCRIBED AND SWORN to before me, the undersigned authority, the 10th day of September, 2018

BLAIR DURAN NOTARY PUBLIC My Comm. Expires 05-22-202

Blan Duran

Notary Public, State of Texas



DeWITT COUNTY, TEXAS ORDER ADOPTING THE BUDGET FOR FISCAL YEAR 2019

On this the 10th day of September, 2018, at a DeWitt County Commissioners Court meeting, came to be considered the Budget of estimated revenues and proposed expenditures for the period beginning October 1, 2018 and ending September 30, 2019, and it appearing to the Court that said Budget is in accordance with law, and has been duly prepared by the County Judge, assisted by the County Auditor, and duly filed for inspection; that notice has been given in accordance with law for public hearing on the adoption of said Budget; and that said Budget having been duly considered by the Court inclusive of modifications and deferred items agreed to in court September 10, 2018, on motion made, seconded and carried by a majority of the Commissioners Court, it is ordered by the Court that the said Budget be, and it is hereby, approved and adopted. It is further ordered by the Court that totals shown in said Budget for expenditure categories be considered to be Budget Line Items, and the amounts shown for individual items included in those categories be considered to be supplementary information.

PASSED AND APPROVED this 10th day of September, 2018.

County Judae

Commissioner, Predinct

Commissioner, Precinct 2

Commissioner, Precinct 3

Commissioner, Precinct 4

ATTY COUD Natalie Carson County Clerk DeWitt County, Texas

ATTEST:



DeWITT COUNTY, TEXAS ORDER ADOPTING THE TAX RATE FOR FISCAL YEAR 2019

On this the 10th day of September 2018, the Commissioners Court of DeWitt County, convened and held a meeting which was at all times open to the public. The said Tax Rate has been duly calculated in accordance with law, and all required public notices duly filed, and said Tax Rate, having been duly considered by the Court, on motion made, seconded and carried, it is ordered by the Court that the said Tax Rate be, and is hereby, approved and adopted as follows:

| General Fund | 0.20000 |
|----------------------------|---------|
| Road and Bridge General | 0.12000 |
| Special Road and Bridge | 0.02590 |
| County Road Repair & Flood | 0.11847 |
| Indigent Health Care | 0.00500 |

The Total Tax Rate shall be \$0.46937 per one hundred dollar valuation

THIS YEAR'S PROPOSED TAX RATE EXCEEDS THE EFFECTIVE TAX RATE

THIS YEAR'S TAX LEVY TO FUND MAINTENANCE AND OPERATIONS EXPENDITURES DOES EXCEED LAST YEAR'S MAINTENANCE AND OPERATIONS TAX LEVY.

The 2018 tax rate for DeWitt County was adopted by a record vote of 5-0, on September 10, 2018, with the following members of Commissioners Court voting in favor: County Judge Daryl Fowler, Commissioner Precinct 1 Curtis Afflerbach, Commissioner Precinct 2 James B. Pilchiek, Sr. Commissioner Precinct 3 James Kaiser, and Commissioner Precinct 4 Richard Randle; and the following voting in opposition: None

County Judge

Commissioner, Precipto

Commissioner, Precinct 2

ATTEST:

mmissioner, Precinct 3

ömmissioner. Precinct 4

latalie Carsen **County Clerk** DeWitt County, Texas erk



DeWITT COUNTY, TEXAS TAX RATE HISTORY

| OPERATING FUNDS | ACTUAL 2007 | ACTUAL 2008 | ACTUAL 2009 | ACTUAL 2010 | ACTUAL 2011 | ACTUAL 2012 |
|-------------------------------|----------------|----------------|----------------|----------------|----------------|----------------|
| | | | | | | |
| General Fund | 0.47304 | 0.41611 | 0.36007 | 0.36112 | 0.26000 | 0.26000 |
| Road & Bridge General Fund | 0.02500 | 0.02380 | 0.06000 | 0.05605 | 0.08730 | 0.05650 |
| Special Road & Bridge Fund | 0.05014 | 0.05400 | 0.05455 | 0.05061 | 0.04236 | 0.04236 |
| County Road and Flood Fund | 0.05000 | 0.05756 | 0.05752 | 0.05358 | 0.04453 | 0.08033 |
| Indigent Health Care Fund | 0.01249 | 0.01154 | 0.01081 | 0.01581 | 0.01500 | 0.01000 |
| Total Maintenance & Operating | 0.61067 | 0.56301 | 0.54295 | 0.53717 | 0.44919 | 0.44919 |
| Debt Service Fund | 0.13621 | 0.13108 | 0.11806 | 0.10897 | 0.11475 | 0.05284 |
| TOTAL COUNTY TAX RATE | 0.74688 | 0.69409 | 0.66101 | 0.64614 | 0.56394 | 0.50203 |
| | | | | | | |
| | ACTUAL | ACTUAL | ACTUAL | ACTUAL | ACTUAL | ACTUAL |
| OPERATING FUNDS | 2013 | 2014 | 2015 | 2016 | 2017 | 2018 |
| General Fund | 0.14578 | 0.19104 | 0.23790 | 0.25117 | 0.27000 | 0.20000 |
| Road & Bridge General Fund | 0.05650 | 0.04744 | 0.04744 | 0.05244 | 0.04545 | 0.12000 |
| Special Road & Bridge Fund | 0.04336 | 0.03731 | 0.03731 | 0.04231 | 0.03545 | 0.02590 |
| County Road and Flood Fund | 0.19855 | 0.16284 | 0.11834 | 0.12344 | 0.11847 | 0.11847 |
| Indigent Health Care Fund | 0.00500 | 0.01535 | 0.00838 | 0.00001 | 0.00000 | 0.00500 |
| Total Maintenance & Operating | 0.44919 | 0.45398 | 0.44937 | 0.46937 | 0.46937 | 0.46937 |
| Debt Service Fund | 0.02018 | 0.01539 | 0.02000 | 0.00000 | 0.00000 | 0.00000 |
| TOTAL COUNTY TAX RATE | 0.46937 | 0.46937 | 0.46937 | 0.46937 | 0.46937 | 0.46937 |

DeWITT COUNTY, TEXAS 2018 PROPERTY TAX LEVY

| | PROPERTY | TAX | 2018 | FROZEN | TOTAL | 93% |
|-------------------------------|-----------------|---------|--------------|-------------|--------------|--------------|
| FUND | VALUE | RATE | TAX LEVY | VALUES LEVY | TAX LEVY | COLLECTION |
| General Fund | \$4,550,100,170 | 0.20000 | \$9,100,200 | \$392,554 | \$9,492,754 | \$8,828,262 |
| Road & Bridge General Fund | \$4,550,100,170 | 0.12000 | \$5,460,120 | \$235,532 | \$5,695,652 | \$5,296,957 |
| Special R&B Maintenance Fund | \$4,550,100,170 | 0.02590 | \$1,178,476 | \$50,836 | \$1,229,312 | \$1,143,260 |
| County Road Repair & Flood | \$4,542,532,460 | 0.11847 | \$5,381,538 | \$130,810 | \$5,512,348 | \$5,126,484 |
| Indigent Health Care Fund | \$4,550,100,170 | 0.00500 | \$227,505 | 9,814 | \$237,319 | \$220,707 |
| Total Maintenance & Operating | ***** | 0.46937 | \$21,347,840 | \$819,546 | \$22,167,386 | \$20,615,669 |



| | DeWITT COUNTY, TEXAS | | | | | |
|----------------------------------|----------------------|-----------------------|------------------|--------------|-------------|--------------|
| | STATEME | NT OF EST | IMATED B | ALANCES | | |
| | BY FUND | | | | | |
| | | 2018 FISC | AL YEAR | | | |
| | | | | | | ESTIMATED |
| | BEGINNING | 2018 | | 2018 | | ENDING |
| | BALANCE | ESTIMATED | TRANSFERS | ESTIMATED | TRANSFERS | BALANCE |
| FUND | 10/1/2017 | | IN | EXPENDITURES | OUT | 9/30/2018 |
| General | \$13,795,021 | \$13,779,075 | | \$9,500,000 | \$584,354 | \$17,489,742 |
| Voting Equipment | \$0 | \$0 | | \$0 | | \$0 |
| Road & Bridge - General | \$258,579 | \$1,918,563 | | \$451,628 | \$1,639,325 | \$86,189 |
| Road & Bridge, Precinct #1 | \$9,073,402 | \$570,600 | \$2,589,218 | \$5,500,000 | | \$6,733,220 |
| Road & Bridge, Precinct #2 | \$1,788,916 | \$325,000 | \$1,274,609 | \$2,915,000 | | \$473,525 |
| Road & Bridge, Precinct #3 | \$6,902,012 | \$660,400 | \$2,713,838 | \$5,150,000 | | \$5,126,250 |
| Road & Bridge, Precinct #4 | \$1,968,956 | \$293,000 | \$1,390,642 | \$2,865,000 | | \$787,598 |
| Special R&B Maintenance | \$214,825 | \$1,433,000 | | \$0 | \$1,569,303 | \$78,522 |
| County Road Repair & Flood | \$206,593 | \$4,719,000 | | \$0 | \$4,759,679 | \$165,914 |
| Justice Court Security | \$20,832 | \$1,408 | | \$429 | | \$21,811 |
| Courthouse Project | \$148,477 | \$1,300 | | \$101,010 | | \$48,767 |
| Law Library | \$50,310 | \$14,014 | | \$16,000 | | \$48,324 |
| Records Management | \$26,225 | \$5,600 | | \$20,000 | | \$11,825 |
| County Clerk Records Mgmt. | \$106,953 | \$43,700 | | \$48,000 | | \$102,653 |
| Courthouse Security | \$6,043 | \$9,900 | | \$15 | | \$15,928 |
| Justice Crt Technology | \$2,845 | \$4,490 | | \$7,500 | | -\$165 |
| Health Department | \$48,226 | \$172,800 | \$118,530 | \$290,000 | | \$49,556 |
| CO's Series 2006 Const Fund | \$889,251 | \$11,822 | | \$160,235 | | \$740,838 |
| Co Clerk Records Archive Fund | \$54,724 | \$42,510 | | \$30,000 | | \$67,234 |
| District Crt Tech Fund/Archive I | \$5,667 | \$2,600 | | \$0 | | \$8,267 |
| District Clerk Records Mgmt | \$14,965 | \$4,000 | | \$10,000 | | \$8,965 |
| County & Dist Court Tech | \$4,380 | \$560 | | \$0 | | \$4,940 |
| Co Energy Trans Reinv Zone 1 | \$0 | \$0 | | \$0 | | \$0 |
| Co Energy Trans Reinv Zone 2 | \$0 | \$0 | | \$0 | | \$0 |
| Co Energy Trans Reinv Zone 3 | \$0 | \$0 | | \$0 | | \$0 |
| Dist Atty Pre-Trial Intervention | \$3,000 | \$5,500 | | \$0 | | \$8,500 |
| 24th Jud. District DA | \$34,372 | \$109,600 | \$132,622 | \$261,000 | | \$15,594 |
| Grant A State Aid | \$0 | \$214,880 | | \$214,880 | | \$0 |
| Juvenile Probation | \$62,349 | \$2,092 | \$286,202 | \$304,000 | | \$46,643 |
| County Building & Equipment | \$344,640 | \$4,500 | \$37,000 | \$94,706 | | \$291,434 |
| Indigent Health Care | \$793,492 | \$16,200 | ÷=:,000 | \$376,402 | | \$433,290 |
| Co Atty Pre-Trial Intervention | \$17,927 | \$58,970 | | \$68,462 | | \$8,435 |
| North Cuero Watershed | \$464,693 | \$26,267 | \$10,000 | \$38,086 | | \$462,874 |
| | ÷ 10 1,000 | <i><i><i></i></i></i> | \$.0,000 | \$00,000 | | ¥ 102,01 4 |
| TOTALS | \$37,307,675 | \$24,451,351 | \$8,552,661 | \$28,422,353 | \$8,552,661 | \$33,336,673 |
| 10 | | | | | | |

| | DeWITT COUNTY, TEXAS | | | | | |
|----------------------------------|----------------------|--------------|--------------|--------------|-----------------|--------------|
| | STATEME | | | BALANCES | 8 | |
| | | | FUND | | | |
| | | 2019 FIS | CAL YEA | R | | |
| | ESTIMATED | | | | | ESTIMATED |
| | BEGINNING | 2019 | | 2019 | | ENDING |
| | BALANCE | ESTIMATED | TRANSFERS | ESTIMATED | TRANSFERS | BALANCE |
| FUND | 10/1/2018 | | IN | EXPENDITURES | OUT | 9/30/2019 |
| General | \$17,489,742 | \$11,472,798 | | \$10,764,570 | \$663,261 | \$17,534,709 |
| Voting Equipment | \$0 | \$0 | | \$0 | • · · · · · · · | \$0 |
| Road & Bridge - General | \$86,189 | \$5,401,457 | | \$471,354 | \$4,986,006 | \$30,286 |
| Road & Bridge, Precinct #1 | \$6,733,220 | \$601,000 | \$3,327,861 | \$7,239,961 | | \$3,422,120 |
| Road & Bridge, Precinct #2 | \$473,525 | \$352,500 | \$2,362,554 | \$2,513,235 | | \$675,344 |
| Road & Bridge, Precinct #3 | \$5,126,250 | \$579,000 | \$3,610,072 | \$7,152,230 | \$24,914 | \$2,138,178 |
| Road & Bridge, Precinct #4 | \$787,598 | \$333,000 | \$2,241,286 | \$2,554,969 | | \$806,915 |
| Special R&B Maintenance | \$78,522 | \$1,163,260 | | \$40,000 | \$1,193,240 | \$8,542 |
| County Road Repair & Flood | \$165,914 | \$5,191,484 | | | \$5,337,613 | \$19,785 |
| Justice Court Security | \$21,811 | \$1,400 | | \$6,000 | | \$17,211 |
| Courthouse Project | \$48,767 | \$500 | | \$48,000 | | \$1,267 |
| Law Library | \$48,324 | \$12,000 | | \$16,000 | | \$44,324 |
| Records Management | \$11,825 | \$5,250 | | \$15,000 | | \$2,075 |
| County Clerk Records Mgmt. | \$102,653 | \$41,500 | | \$66,528 | | \$77,625 |
| Courthouse Security | \$15,928 | \$9,050 | | \$2,000 | | \$22,978 |
| Justice Crt Technology | -\$165 | \$4,025 | | \$0 | | \$3,860 |
| Health Department | \$49,556 | \$160,930 | \$110,761 | \$304,048 | | \$17,199 |
| CO's Series 2006 Const Fund | \$740,838 | \$4,000 | | \$700,000 | | \$44,838 |
| Co Clerk Records Archive Fund | \$67,234 | \$35,400 | | \$30,000 | | \$72,634 |
| District Crt Tech Fund/Archive F | \$8,267 | \$2,565 | | \$3,000 | | \$7,832 |
| District Clerk Records Mgmt | \$8,965 | \$3,650 | | \$11,350 | | \$1,265 |
| County & Dist Court Tech | \$4,940 | \$500 | | \$0 | | \$5,440 |
| Co Energy Trans Reinv Zone 1 | \$0 | \$0 | | \$0 | | \$0 |
| Co Energy Trans Reinv Zone 2 | \$0 | \$0 | | \$0 | | \$0 |
| Co Energy Trans Reinv Zone 3 | \$0 | \$0 | | \$0 | | \$0 |
| Dist Atty Pre-Trial Intervention | \$8,500 | \$5,000 | | \$2,000 | | \$11,500 |
| 24th Jud. District DA | \$15,594 | \$242,629 | \$175,000 | \$424,755 | | \$8,468 |
| Grant A State Aid | \$0 | \$216,966 | | \$216,966 | | \$0 |
| Juvenile Probation | \$46,643 | \$1,700 | \$275,000 | \$299,335 | | \$24,008 |
| County Building & Equipment | \$291,434 | \$3,000 | \$100,000 | \$380,000 | | \$14,434 |
| Indigent Health Care | \$433,290 | \$224,907 | | \$461,155 | | \$197,042 |
| Co Atty Pre-Trial Intervention | \$8,435 | \$70,000 | | \$71,811 | | \$6,624 |
| North Cuero Watershed | \$462,874 | \$7,500 | \$2,500 | \$231,500 | | \$241,374 |
| TOTALS | \$33,336,673 | \$26,146,971 | \$12,205,034 | \$34,025,767 | \$12,205,034 | \$25,457,877 |
| | | | | | | |
| | | | | | | |

DeWITT COUNTY, TEXAS FISCAL YEAR 2019 BUDGETED APPROPRIATIONS

| TRANSPORTATION Road & Bridge - Pct. 1 Road & Bridge - Pct. 2 Road & Bridge - Pct. 3 Road & Bridge - Pct. 4 Special Road & Bridge CETRZ Transportation Projects Transportation Infrastructure Grant TOTAL | \$7,239,961 \$2,513,235 \$7,152,230 \$2,554,969 \$40,000 \$0 \$0 \$19,500,395 | 57.31% |
|---|---|--------|
| RECORDS/FINANCIAL County Clerk Records Management County Clerk Records Management County Auditor County Treasurer Tax Assessor Collector District Clerk Records Management County & District Clerk Archive Funds TOTAL | \$388,432 \$15,000 \$66,528 \$256,346 \$219,755 \$744,008 \$11,350 \$33,000 \$1,734,419 | 5.10% |
| JUDICIAL/PROBATION County Court District Court District Clerk Justice of Peace #1 Justice of Peace #2 County Attorney Law Library 24th Judicial District DA Corrections Justice Court Technology Juvenile Probation Juvenile Probation - Grants County Attorney Pre-Trial Intervention District Attorney Pre-Trial Intervention TOTAL | \$146,446 \$349,177 \$465,205 \$171,580 \$179,837 \$211,352 \$16,000 \$424,755 \$1,400 \$299,335 \$216,966 \$71,811 \$2,000 \$2,555,864 | 7.51% |
| DEBT SERVICE | \$0 | |

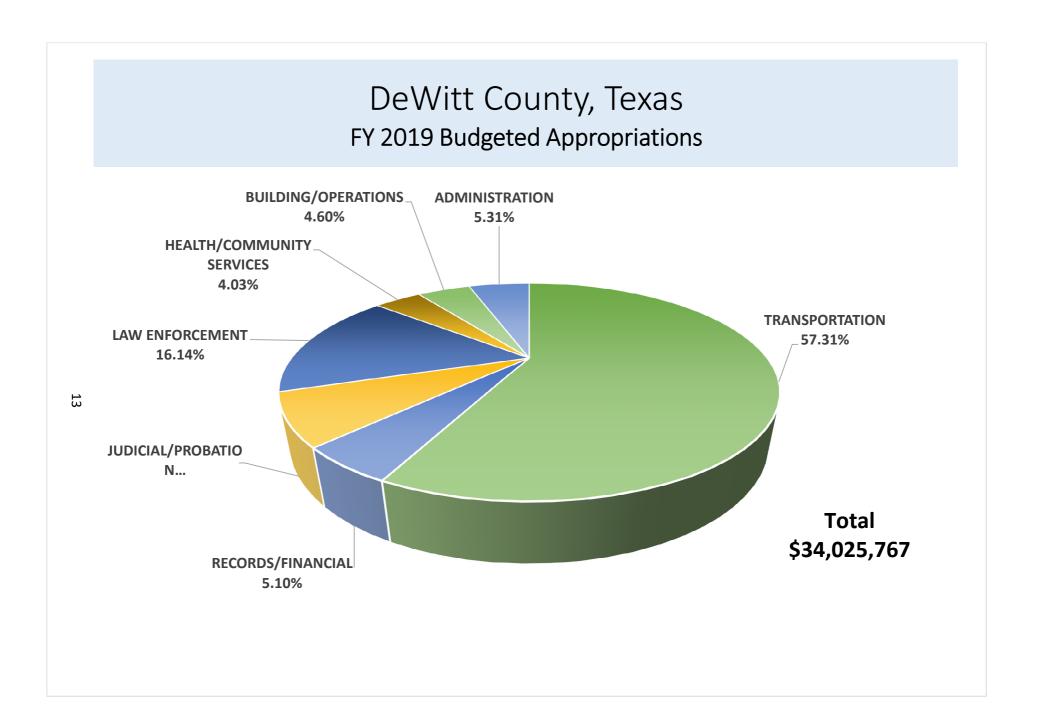
LAW ENFORCEMENT

| Constable #1 | \$83,498 | |
|------------------------------|-------------|--------|
| Constable #2 | \$45,642 | |
| Sheriff | \$2,831,118 | |
| Operation of Jail | \$2,251,465 | |
| Jail Building | \$280,200 | |
| TOTAL | \$5,491,923 | 16.14% |
| HEALTH/COMMUNITY SERVICES | | |
| Veteran Services | \$16,653 | |
| Other Protection | \$137,951 | |
| Cooperative Extension | \$136,403 | |
| Health Department | \$304,048 | |
| Indigent Health Care | \$461,155 | |
| Health & Welfare | \$82,000 | |
| North Cuero Watershed | \$231,500 | |
| TOTAL | \$1,369,710 | 4.03% |
| BUILDING/OPERATIONS | | |
| Courthouse & Annex Buildings | \$416,848 | |
| Lawn/Yard maintenance | \$12,500 | |
| Courthouse Project | \$48,000 | |
| Courthouse & JP Security | \$8,000 | |
| 2006 Construction Fund | \$700,000 | |
| County Buildings & Equipment | \$380,000 | |
| TOTAL | \$1,565,348 | 4.60% |
| ADMINISTRATION | | |
| County Judge | \$198,460 | |
| Road & Bridge General | \$471,354 | |
| Elections & Voting Equipment | \$120,489 | |
| Non-Departmental | \$553,000 | |
| Information Technology | \$464,805 | |
| TOTAL | \$1,808,108 | 5.31% |
| | | |

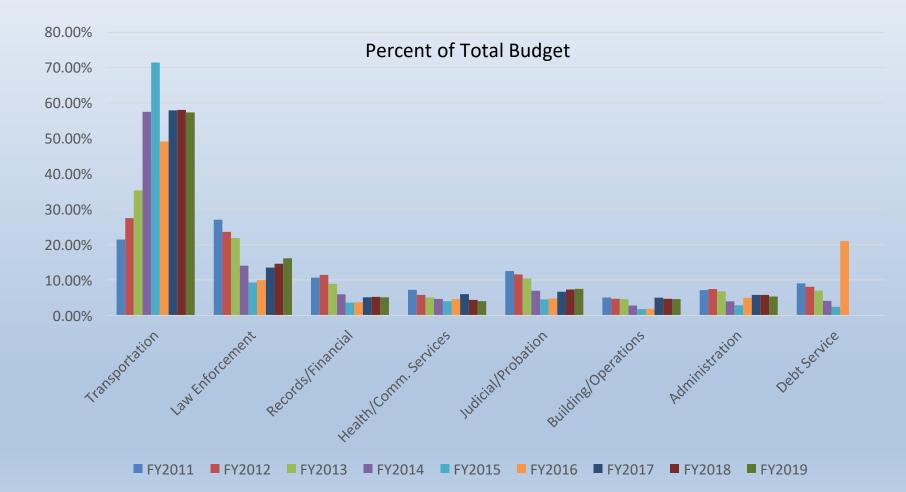
12

| Debt Service | \$0 | |
|--------------|-----|-------|
| TOTAL | \$0 | 0.00% |

\$34,025,767



Budgeted Appropriations by Category during the Eagle Ford Shale Era





FY2019 Budget Policy

- Focus on long term stability of operations
- Utilize cash reserve balances (when necessary) to maintain a consistent level of public services
- Utilize cash reserve balances rather than raise taxes
- Maintain road and bridge efforts in all precincts
- Maintain competitive wage scale with 3 percent COLA
- Continue 21st Century fiber optic upgrades in county-owned facilities
- Upgrade countywide radio communication equipment and infrastructure
- Conduct a courthouse basement water mitigation project
- Conduct a county office space and utilization study
- Enhance investment portfolio yield
- Avoid issuing additional debt

FY2019 Tax Policy

- Recognize that state-sanctioned tax formulas in Chapter 26.04 of the Tax Code provide abatement of taxes to the energy industry and its beneficiaries because mineral values are not treated like (other) New Improvements (see Line 21 of the Truth In Taxation tax rate worksheet
- Maintain the property tax rate at .46937 to avoid abatement of property taxes to the oil and gas industry
- Recognize that Mineral Value is volatile and is not a dependable source of revenue over the long term


Eagle Ford Shale Era Tax Base

Property Tax Base (Billions)



Real Property Mineral Property

Tax Base Comparison: Eagle Ford Shale Era



- \$79 of every \$100 will be collected from oil and gas interests (split by 80:20 O&G Lease)
- \$ 4 of every \$100 will be collected from the Over 65 and Disabled homesteads
- \$17 of every \$100 will be collected from all other Real Property

State vs. Local Funding for Road Repair

State Funds Received = \$6,132,787



2014 TIF Grant \$4,957,914

Local Property Tax Budgeted = \$78,570,000



Combined Road and Bridge Taxes (millions)

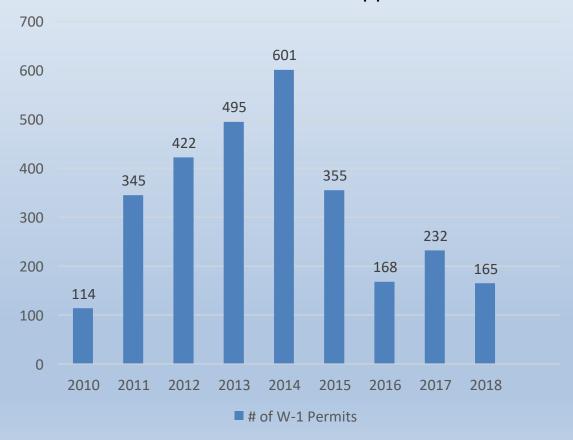
Legislative Proposals for New Revenue

- House Bill 4231 by Rep. James White would redirect two percent of the state production tax to a trust fund outside of the appropriation process and return it to the county of origin for road repair and maintenance. If this proposal was the law during 2013 to 2017, DeWitt County would have received about \$23 million over five years for road repair and maintenance.
- House Bill 3614 by Rep. Geanie Morrison would eliminate a tax loophole provided to oil and gas companies by treating "new minerals" as being equal to "new improvements" in the calculation of the effective tax rate.

New W-1 Drilling Permits in DeWitt County

- 114 approved in 2010
- 345 approved in 2011
- 422 approved in 2012
- 495 approved in 2013
- 601 approved in 2014
- 355 approved in 2015
- 168 approved in 2016
- 232 approved in 2017
- 165 approved January August 2018

2891 new well permits issued since 2010



Annual W-1 Permits Approved



Description of Funds

General Fund

This Fund is the general operating fund of the county. It is used to account for all financial resources except those required to be accounted for in another fund. Revenues are reported by type and line item while the expenditures are reported by department and line item.

Road and Bridge Funds

These funds consist of Road & Bridge General, four Road & Bridge Precincts, Special Road & Bridge and County Road Repair & Flood. Revenues to fund Road and Bridges come from ad valorem taxes, auto registration fees, gross axle weight fees, lateral road funds and other fees.

Election Funds

The Election Funds account for revenue from local political parties, local entities funds received from the Help Americans Vote Act and from the general fund. The revenues are to be used to pay only those related expenses to elections.

Security and Technology Funds

These funds account for the fees collected from defendants in criminal cases pursuant to the Code of Criminal Procedures 102.0169, 102.017 and 102.0173. Security proceeds are to be used for security personnel, services and items needed for security related to buildings that house the operations of the courts. Technology proceeds are to be used to cover the costs of continuing education and training for the judges and clerks on technological enhancements and for the purchase and/or maintenance of technological enhancements.

Capital Project Funds

These funds may be established in a given year for a specific capital project(s). Revenues are usually received through proceeds of debt issuance or by grant from federal/state agencies. (Example: Courthouse Historical Preservation; Jail Construction)

Debt Service Funds

This fund is used to account for the accumulation of resources for the payment of principal and interest on the County's long term debt. Revenues for this fund come from ad valorem taxes.

Law Library Fund

This fund accounts for fees collected pursuant to Local Government Code 323.023 for the operations of the Law Library.

Records Management Funds

These funds are used to account for receipts and disbursements related to the record management and preservation program. Resources from this fund are to be used to manage, organize, promote, implement, preserve and maintain county records. Refer to LGC 118; Code of Criminal Procedures 102 and Government Code 51.317

Health Department Fund

The DeWitt County Health Department is supported by State Grant, Fees of Office, Local Entities and DeWitt County Funds. The Health Department services DeWitt County with immunizations, flu, pneumonia and hepatitis vaccines, adult health care and food establishment permits.

Records Archive Funds

This fund was created pursuant to Commissioners Court Order 2015-018 and 2015-019, effective October 1, 2015. An annual public hearing is held on this budget pursuant to Local Government Code Chapter 118.025 and Chapter 51.305.

District Attorney Fund

The District Attorney Fund is used for miscellaneous expenditures within the District Attorney's Department. This fund accounts for contributions from three counties within the 24th Judicial District which includes DeWitt, Goliad and Refugio counties.

Juvenile Probation Funds

These funds account for grant money and county money received to operate the Juvenile Probation Department.

Courthouse Buildings & Equipment Fund

This fund accounts for funds transferred from the General Fund for the specific purpose of large ticket items concerning the repairs or construction to the Courthouse and furniture for non-specific departments.

Indigent Health care Fund

This is a state mandated fund. The county is obligated to spend 8% of the General Revenue Tax Levy which covers only the part of the county not in the Hospital District. Resources to fund this program come from Ad Valorem Taxes.

Pre-Trial Intervention Funds

These funds were created and approved by Commissioner's Court pursuant to Code of Criminal Procedures. The purpose of the program is to divert certain persons charged with criminal offenses from formal prosecution under the criminal justice system into a rehabilitation program.

North Cuero Watershed Fund

The North Cuero Watershed Fund is funded by local entities for the maintenance of the property.

| | 2016 | 2017 | 2018 | 2019 |
|--|--------------|--------------|--------------|-------------|
| Line Item and Description | Actual | Actual | Adopted | Requested |
| 12-100 | | | | |
| 120 Delinquent Ad Valorem Taxes | \$124,371 | \$144,241 | \$98,000 | \$148,000 |
| 130 Ad Valorem Taxes | 15,299,393 | 11,514,233 | 10,511,557 | 8,828,262 |
| | | | | |
| TOTAL TAXES | \$15,423,764 | \$11,658,474 | \$10,609,557 | \$8,976,262 |
| | | | | |
| 225 Beer and Wine Permits | \$6,455 | \$4,504 | \$2,500 | \$2,500 |
| | | | | |
| TOTAL PERMITS | \$6,455 | \$4,504 | \$2,500 | \$2,500 |
| | | | | |
| 310 County Judge - Judicial Salary Supplement | \$25,200 | \$25,200 | \$25,200 | \$25,200 |
| 311 County Attorney - Judicial Salary Supplement | 23,333 | 23,333 | 23,333 | 23,333 |
| 312 Jury Reimbursement from State | 4,216 | 6,568 | 4,500 | 4,500 |
| 315 Social Security Incentive Program | 5,600 | 5,600 | 5,600 | 2,500 |
| 316 Motor Vehicle & TERP from State | 142,805 | 142,093 | 140,000 | 140,000 |
| 320 Payment in Lieu of Taxes | 10,040 | 10,983 | 10,000 | 10,000 |
| 341 Mixed Drink Licenses | 9,337 | 11,613 | 8,000 | 10,000 |
| 345 Tobacco Settlement | 11,152 | 14,255 | 12,000 | 12,000 |
| 346 Emergency Mgmt Performace Grant | 7,374 | 25,225 | 0 | 0 |
| 352 Indigent Defense Grant | 24,411 | 24,243 | 19,000 | 25,000 |
| 353 LEPC Grant Program 582-17-71524 | 0 | 92,651 | | 0 |
| 354 Homeland Security Grant | 2,068 | 0 | 0 | 0 |
| 382 Tax Collection Service | 86,613 | 91,903 | 89,000 | 90,000 |
| 385 Acct/Payroll Service Contribution/D.D.#1 | 2,400 | 1,800 | 0 | 0 |
| 388 Interlocal Agreement 2018-011 City of Yorktown | | | | 248,950 |
| 390 Dispatching Service | 87,008 | 82,541 | 137,642 | 107,923 |
| 391 Reverse 911 Interlocal Agreements | 4,172 | 0 | 8,606 | 6,000 |
| 394 Boarding Prisoners - Interlocal Agreements | 611,694 | 626,128 | 500,000 | 500,000 |
| 396 Federal & State Inmate Transportation | 5,675 | 4,039 | 3,000 | 3,000 |
| ······································ | _, | ., | -, | _,_ 00 |
| TOTAL INTERGOVERNMENTAL REVENUES | \$1,063,098 | \$1,188,175 | \$985,881 | \$1,208,406 |

| | 2016 | 2017 | 2018 | 2019 |
|--|----------------|--------------|-------------|--------------|
| Line Item and Description | Actual | Actual | Adopted | Requested |
| 12-100 | hordan | , lotdal | , laoptoa | Requeeted |
| 400 County Judge | \$1,411 | \$952 | \$950 | \$950 |
| 401 Sheriff | 63,335 | 57,204 | 52,000 | 50,000 |
| 402 County Attorney | 1,902 | 1,601 | 1,800 | 1,600 |
| 403 County Clerk | 156,764 | 139,837 | 160,000 | 140,000 |
| 404 Tax Assessor Collector | 650,200 | 483,331 | 600,000 | 500,000 |
| 406 District Clerk | 50,933 | 47,072 | 45,000 | 40,000 |
| 407 Constable, Precinct #1 | 7,435 | 7,480 | 5,000 | 6,000 |
| 408 Constable, Precinct #2 | 6,145 | 6,850 | 4,000 | 6,000 |
| 411 Justice of the Peace, Precinct #1 | 10,577 | 9,058 | 8,000 | 6,000 |
| 412 Justice of the Peace, Precinct #2 | 5,184 | 5,161 | 5,000 | 4,000 |
| 413 Flood Plain Permit Fees | 8,520 | 9,390 | 6,000 | 8,000 |
| 415 DNA Fee | 363 | 259 | 250 | 250 |
| 416 Elections | 433 | 288 | 250 | 200 |
| 417 Bail Bond Fee | 963 | 896 | 800 | 800 |
| 418 State Traffic Fee | 1,825 | 1,583 | 1,700 | 1,000 |
| TOTAL FEES OF OFFICE | 965,990 | 770,962 | 890,750 | 764,800 |
| 100 Trial and June Face | 4 570 | 2 002 | 4 600 | 4 500 |
| 423 Trial and Jury Fees | 1,578 2,883 | 2,092 | 1,600 | 1,500 |
| 424 Court Reporter Fee 425 Moving Violation Fee | 2,003 | 3,522 10 | 2,800 10 | 2,800 10 |
| 425 Moving Violation Fee 426 Arrest Fee | 5,806 | 4,236 | 6,000 | 4,500 |
| 427 Judges Education Fund Fee | 650 | 4,230 565 | 500 | 4,500 500 |
| 429 Juvenile Probation Diversion Fund Fee | 26 | 12 | 0 | 0 |
| 433 Child Safety Fee | 20 | 20 | 30 | 10 |
| 434 Traffic Fee | 3,570 | 3,053 | 3,000 | 1,500 |
| 443 Child Safety Fund \$25 Fee | 1,465 | 2,120 | 2,000 | 800 |
| 444 Gross Weight Fines | 4,500 | 625 | 1,000 | 2,500 |
| 445 Time Payment Fee - General Fund | 3,698 | 3,206 | 2,500 | 2,500 |
| 446 Time Payment Fee - District Court | 67 | 66 | 75 | 60 |
| 447 Time Payment Fee - County Court | 161 | 137 | 150 | 150 |
| 448 Time Payment Fee - JP Precinct #1 | 478 | 342 | 400 | 300 |
| 449 Time Payment Fee - JP Precinct #2 | 223 | 253 | 200 | 100 |
| 450 Video Recording Fee | 264 | 135 | 200 | 150 |
| 453 Basic Civil Legal Services to Indigents | 373 | 428 | 300 | 300 |
| 455 Consolidated Court Costs | 8,967 | 7,868 | 8,000 | 7,000 |
| 456 Pre Trial Diversion - County Court | 44,970 | 25,900 | 35,000 | 26,000 |
| 457 Pre Trial Diversion - District Court | 2,156 | 3,036 | 2,500 | 0 |
| 458 Supplemental Court Initiated Guardianship | 2,660 | 2,480 | 2,000 | 2,000 |
| 459 EMS Trauma Fund | 223 | 154 | 100 | 100 |
| 462 Judicial Support Fee | 1,176 | 1,010 | 1,000 | 1,000 |
| 468 Drug Court Program Fee | 337 | 231 | 300 | 250 |
| 469 Indigent Defense Fund Fee | 383 | 345 | 350 | 300 |
| TOTAL COURT COSTS | \$86,646 | \$61,846 | \$70,015 | \$54,330 |

| | 2016 | 2017 | 2018 | 2019 |
|---|--------------|--------------|--------------|--------------|
| Line Item and Description | Actual | Actual | Adopted | Requested |
| 12-100 | | | | |
| 500 Fines - County Clerk | \$73,494 | \$70,618 | \$70,000 | \$70,000 |
| 501 Fines - District Clerk | 46,023 | 34,332 | 35,000 | 35,000 |
| 505 Jury Fines | 1,650 | 0 | 0 | 0 |
| 506 County Court Probate Fines | 500 | 0 | 0 | 0 |
| 511 Fines - Justice of the Peace, Precinct #1 | 116,403 | 97,826 | 90,000 | 80,000 |
| 512 Fines - Justice of the Peace, Precinct #2 | 72,621 | 67,340 | 70,000 | 38,000 |
| 520 Bond Forfeiture | 3,570 | 2,360 | 1,000 | 1,000 |
| 550 Court Appt Atty Recovery - Co & Dist Court | 35,814 | 10,828 | 10,000 | 10,000 |
| 551 Restitution to County (Not Court Appt Attorney) | 1,597 | 1,952 | 500 | 500 |
| 552 Restitution/Recovery - Inmate Trust | 8,631 | 8,931 | 5,000 | 5,000 |
| TOTAL FINES, FORFEITURE AND RESTITUTION | \$360,303 | \$294,187 | \$281,500 | \$239,500 |
| 600 Interest Earnings | \$146,499 | \$175,156 | \$125,000 | \$200,000 |
| 620 Septic Tank Permits | 4,200 | 1,500 | 1,500 | 1,500 |
| 621 Commissions | 3,280 | 1,489 | 2,000 | 2,000 |
| 622 Inmate Telephone Commission | 22,958 | 17,098 | 20,000 | 15,000 |
| 640 TAC Insurance Pools Refunds | 24,378 | 18,958 | 0 | 0 |
| 645 Inmate Medical Unused Cost Pool | 26,022 | 0 | 0 | 0 |
| 650 Insurance Claims Proceeds | 10,526 | 1,230 | 0 | 0 |
| 660 Miscellaneous Income | 7,632 | 23,394 | 5,000 | 5,000 |
| 662 Failure to Appear Program - County Portion | 860 | 688 | 500 | 500 |
| 690 Sale of Surplus Equipment | 29,667 | 65 | 100 | 500 |
| 691 Sheriff Sale | 24,241 | 3,661 | 1,000 | 2,500 |
| 692 NSF Checks | -270 | 300 | 0 | 0 |
| TOTAL MISCELLANEOUS REVENUES | \$299,993 | \$243,539 | \$155,100 | \$227,000 |
| TOTAL REVENUES - GENERAL FUND | \$18,206,249 | \$14,221,687 | \$12,995,303 | \$11,472,798 |





Daryl Fowler County Judge

| | 2016 | 2017 | 2018 | 2019 |
|---|-----------|-----------|-----------|-----------|
| Line Item and Description | Actual | Actual | Adopted | Requested |
| 12-101 | | | | |
| 401 Salary - County Judge | \$69,882 | \$69,882 | \$71,979 | \$74,139 |
| 402 Salary - Secretary | 48,002 | 45,230 | 37,471 | 39,642 |
| 403 Salary - Judicial Salary Supplement | 25,200 | 25,200 | 25,200 | 25,200 |
| 404 Juvenile Board Compensation | 1,200 | 1,200 | 1,200 | 1,200 |
| 409 Overtime/Comp Time Payout | 1,929 | 1,056 | 3,000 | 3,000 |
| 410 Social Security Taxes | 11,185 | 10,907 | 10,622 | 10,953 |
| 411 Group Health Insurance | 18,949 | 18,728 | 22,702 | 17,918 |
| 412 County Retirement | 11,558 | 11,168 | 10,844 | 11,182 |
| 413 Worker's Compensation | 327 | 287 | 465 | 379 |
| 414 Unemployment Contribution | 121 | 74 | 45 | 47 |
| PAYROLL SUB-TOTAL | \$188,353 | \$183,732 | \$183,528 | \$183,660 |
| 501 Office Supplies | \$1,253 | \$1,360 | \$1,500 | \$1,800 |
| 611 Insurance and Bond Premiums | 71 | 0 | 0 | 1,500 |
| 612 Conferences, Dues and Travel | 6,307 | 7,477 | 8,000 | 8,500 |
| 661 Repair & Maintenance of Equipment | 580 | 605 | 1,000 | 1,000 |
| 707 Furniture and Equipment | 1,137 | 0 | 1,500 | 2,000 |
| OTHER SUB-TOTAL | \$9,348 | \$9,442 | \$12,000 | \$14,800 |
| TOTAL COUNTY JUDGE | \$197,701 | \$193,174 | \$195,528 | \$198,460 |

DeWitt County, Texas Budgeted Revenues for the 2019 Fiscal Year General Fund - County Clerk



Natalie Carson County Clerk

| | 2016 | 2017 | 2018 | 2019 |
|---------------------------------------|-----------|-----------|-----------|-----------|
| Line Item and Description | Actual | Actual | Adopted | Requested |
| 12-103 | , lotdai | , lotdal | Adoptod | Requeeted |
| 401 Salary - County Clerk | \$66,000 | \$66,000 | \$67,980 | \$70,020 |
| 402 Salary - Deputies | 144,552 | 142,057 | 147,079 | 156,322 |
| 405 Salary - Part-time | 19,358 | 19,291 | 23,043 | 23,735 |
| 409 Overtime/Comp Time Payout | 53 | 66 | 500 | 500 |
| 410 Social Security Taxes | 17,592 | 17,397 | 18,253 | 19,169 |
| 411 Group Health Insurance | 47,372 | 51,288 | 56,755 | 44,795 |
| 412 County Retirement | 18,178 | 17,813 | 18,635 | 19,570 |
| 413 Worker's Compensation | 631 | 556 | 597 | 702 |
| 414 Unemployment Contribution | 400 | 256 | 188 | 199 |
| PAYROLL SUB-TOTAL | \$314,136 | \$314,724 | \$333,030 | \$335,012 |
| 501 Office Supplies | \$4,652 | \$1,163 | \$4,000 | \$4,000 |
| 607 Data Processing Services | 0 | 0 | 13,250 | 27,520 |
| 611 Insurance and Bond Premiums | 0 | 0 | 0 | 3,200 |
| 612 Conferences, Dues and Travel | 5,121 | 4,038 | 7,500 | 7,500 |
| 661 Repair & Maintenance of Equipment | 736 | 759 | 1,200 | 1,200 |
| 707 Furniture and Equipment | 0 | 0 | 1,000 | 10,000 |
| OTHER SUB-TOTAL | \$10,509 | \$5,960 | \$26,950 | \$53,420 |
| TOTAL COUNTY CLERK | \$324,645 | \$320,684 | \$359,980 | \$388,432 |

DeWitt County, Texas Budgeted Appropriations for the 2019 Fiscal Year General Fund - Veterans Services

| | 2016 | 2017 | 2018 | 2019 |
|---------------------------------------|----------|----------|----------|-----------|
| Line Item and Description | Actual | Actual | Adopted | Requested |
| 12-105 | | | | |
| 401 Salary - Veterans Service Officer | \$21,590 | \$15,049 | \$11,232 | \$11,569 |
| 410 Social Security Taxes | 1,652 | 1,151 | 859 | 885 |
| 412 County Retirement | 1,707 | 1,179 | 877 | 904 |
| 413 Worker's Compensation | 69 | 38 | 28 | 32 |
| 414 Unemployment | 0 | 0 | 12 | 13 |
| PAYROLL SUB-TOTAL | \$25,018 | \$17,417 | \$13,008 | \$13,403 |
| 501 Office Supplies | 13 | 158 | 250 | 250 |
| 612 Conferences, Dues and Travel | 171 | 209 | 2,500 | 2,500 |
| 707 Furniture and Equipment | 210 | 0 | 500 | 500 |
| OTHER SUB-TOTAL | \$394 | \$367 | \$3,250 | \$3,250 |
| TOTAL VETERANS SERVICES | \$25,412 | \$17,784 | \$16,258 | \$16,653 |

DeWitt County, Texas Budgeted Appropriations for the 2019 Fiscal Year General Fund - Non-Departmental

| 2016 | 2017 | 2018 | 2019 |
|-------------|--|--|--|
| Actual | Actual | Adopted | Requested |
| | | | |
| | \$230 | \$250 | \$250 |
| 7,648 | 6,533 | 8,000 | 8,000 |
| 500 | 381 | 1,500 | 1,500 |
| 31,030 | 29,750 | 32,000 | 32,000 |
| 52,328 | 54,668 | 56,000 | 62,000 |
| 5,206 | 5,234 | 5,500 | 5,800 |
| 3,806 | 3,620 | 4,000 | 3,800 |
| | | | 150 |
| 30,863 | 14,351 | 25,000 | 15,000 |
| | 10,897 | 25,000 | 20,000 |
| | | | 178,800 |
| 66,477 | 58,921 | 60,000 | 30,000 |
| 0 | 7 | 1,000 | 500 |
| 37,827 | 37,266 | 40,000 | 35,000 |
| 3,500 | 3,500 | 4,000 | 4,000 |
| 10,000 | 10,000 | 10,000 | 10,000 |
| 840 | 1,079 | 1,200 | 1,200 |
| 6,333 | 5,344 | 10,000 | 10,000 |
| | | | 35,000 |
| 3,221,907 | 1,080,083 | 0 | 0 |
| 6,200,000 | 0 | 0 | 0 |
| 37,000 | 37,000 | 37,000 | 100,000 |
| 17,714 | 0 | 50,000 | 100,000 |
| | | | |
| \$9,732,979 | \$1,358,864 | \$370,450 | \$653,000 |
| | Actual 7,648 500 31,030 52,328 5,206 3,806 30,863 30,863 66,477 0 37,827 3,500 10,000 840 6,333 3,221,907 6,200,000 37,000 17,714 | Actual\$2307,6486,53350038131,03029,75052,32854,6685,2065,2343,8063,62030,86314,35110,89766,47758,9210737,82737,2663,5003,50010,00010,0008401,0796,3335,3443,221,9071,080,0836,200,000037,00037,00017,7140 | ActualActualAdopted $$230$ $$250$ 7,648 $6,533$ $8,000$ 500381 $1,500$ 31,03029,750 $32,000$ 52,32854,668 $56,000$ 5,2065,234 $5,500$ 3,8063,6204,00030,86314,35125,00066,47758,921 $60,000$ 071,00037,82737,26640,0003,5003,5004,00010,00010,00010,0008401,0791,2006,3335,34410,0003,221,9071,080,08306,200,000037,00037,00037,00037,00017,714050,000 |

DeWitt County, Texas Budgeted Appropriations for the 2019 Fiscal Year General Fund - County Court

| | 2016 | 2017 | 2018 | 2019 |
|--|----------|----------|-----------|-----------|
| Line Item and Description | Actual | Actual | Adopted | Requested |
| 12-112 | | | | |
| 401 Salary - Court Reporters | | | \$5,000 | \$5,000 |
| 402 Salary - Visiting Judges | | | 13,000 | 30,000 |
| 410 Social Security Taxes | | | 1,377 | 1,377 |
| 413 Worker's Compensation | 4 | 4 | 69 | 69 |
| 442 County Court Petit Jurors | 0 | 408 | 5,000 | 5,000 |
| 602 Court Appointed Attorneys - Indigent Defense | 45,716 | 30,568 | 45,000 | 45,000 |
| 603 Court Appointed Attorneys - Civil | 7,189 | 0 | 5,000 | 30,000 |
| 604 Court Appointed Attorneys - Juvenile | 6,747 | 10,872 | 9,000 | 9,000 |
| 605 Court Costs - Mental Health Hearings | 13,839 | 7,941 | 14,000 | 14,000 |
| 619 Court Reporters - Expense | | | 1,000 | 1,000 |
| 620 Visiting Judges - Expense | | | 1,500 | 5,000 |
| 689 Court Costs - Indigent Defense | 493 | 1,443 | 1,000 | 1,000 |
| 690 Miscellaneous Services & Charges | 2,071 | 13,287 | 0 | 0 |
| 707 Furniture and Equipment | 400 | 0 | 500 | 0 |
| TOTAL COUNTY COURT | \$76,459 | \$64,523 | \$101,446 | \$146,446 |

DeWitt County, Texas Budgeted Appropriations for the 2019 Fiscal Year General Fund - District Court

| | 2016 | 2017 | 2018 | 2019 |
|---|-----------|-----------|-----------|-----------|
| Line Item and Description | Actual | Actual | Adopted | Requested |
| 12-113 | | | | |
| 401 Salary - Court Reporters | \$176 | \$0 | \$250 | \$450 |
| 402 Salary - Visiting Judges | 0 | 0 | 500 | 300 |
| 410 Social Security Taxes | 13 | 0 | 402 | 975 |
| 413 Worker's Compensation | 60 | 46 | 52 | 39 |
| 441 Grand Jurors | 5,256 | 5,736 | 6,000 | 6,000 |
| 442 Petit Jurors | 6,623 | 4,550 | 6,000 | 6,000 |
| 501 Office Supplies | 326 | 462 | 300 | 800 |
| 509 Miscellaneous Supplies | 108 | 121 | 200 | 200 |
| 602 Court Appointed Attorneys - Indigent Defense | 134,929 | 113,518 | 130,000 | 130,000 |
| 603 Court Appointed Attorneys - Civil | 67,606 | 106,477 | 85,000 | 85,000 |
| 606 Court Costs - Civil | 2,853 | 4,937 | 7,000 | 7,000 |
| 609 Court Costs - Indigent Defense | 27,575 | 15,796 | 30,000 | 30,000 |
| 610 Regional Public Defender Program | 3,500 | 3,500 | 5,213 | 5,213 |
| 613 Fourth Administrative District | 1,383 | 1,383 | 1,500 | 1,500 |
| 619 Court Reporters Expenses | 2,775 | 904 | 1,600 | 2,000 |
| 620 Visiting Judges Expenses | 531 | 74 | 500 | 500 |
| 621 District Judges Payroll Contribution | 13,454 | 13,774 | 15,000 | 15,000 |
| 622 District Court Reporters Payroll Contribution | 48,250 | 48,235 | 50,000 | 52,000 |
| 661 Repair & Maintenance of Equipment | 683 | 433 | 1,000 | 1,000 |
| 693 Feeding Jurors | 0 | 0 | 250 | 200 |
| 707 Furniture and Equipment | 600 | 0 | 1,500 | 5,000 |
| 923 District Attorney Fund Contribution | 66,683 | 121,724 | 132,622 | 175,000 |
| | | | | |
| TOTAL DISTRICT COURT | \$383,384 | \$441,670 | \$474,889 | \$524,177 |

DeWitt County, Texas Budgeted Appropriations for the 2019 Fiscal Year General Fund - District Clerk



Tabeth Gardner DeWitt District Clerk

| | 2016 | 2017 | 2018 | 2019 | |
|--|-----------|-----------|-----------|-----------|--|
| Line Item and Description | Actual | Actual | Adopted | Requested | |
| 12-114 | | | | | |
| 401 Salary - District Clerk | \$66,000 | \$66,420 | \$68,400 | \$70,440 | |
| 402 Salary - Deputies | 217,606 | 211,251 | 224,822 | 235,892 | |
| 409 Overtime/Comp Time Payout | 11,442 | 7,444 | 8,000 | 4,000 | |
| 410 Social Security Taxes | 22,571 | 21,811 | 23,043 | 23,740 | |
| 411 Group Health Insurance | 59,136 | 70,109 | 79,457 | 62,713 | |
| 412 County Retirement | 23,324 | 22,333 | 23,525 | 24,237 | |
| 413 Worker's Compensation | 804 | 696 | 753 | 869 | |
| 414 Unemployment Contribution | 560 | 347 | 256 | 264 | |
| PAYROLL SUB-TOTAL | \$401,443 | \$400,411 | \$428,256 | \$422,155 | |
| 501 Office Supplies | \$8,097 | \$8,709 | \$8,500 | \$8,000 | |
| 607 Data Processing Services | 9,075 | 9,075 | 11,000 | 11,000 | |
| 611 Insurance and Bond Premiums | 0 | 0 | 0 | 2,800 | |
| 612 Conferences, Dues and Travel | 3,238 | 3,395 | 5,500 | 5,500 | |
| 661 Repair & Maintenance of Equipment | 1,968 | 3,163 | 4,000 | 4,000 | |
| 690 Miscellaneous Services and Charges | 0 | 85 | 500 | 500 | |
| 707 Furniture and Equipment | 10,041 | 1,616 | 2,500 | 11,250 | |
| OTHER SUB-TOTAL | \$32,419 | \$26,043 | \$32,000 | \$43,050 | |
| TOTAL DISTRICT CLERK | \$433,862 | \$426,454 | \$460,256 | \$465,205 | |

DeWitt County, Texas Budgeted Appropriations for the 2019 Fiscal Year General Fund - Justice of the Peace, Precinct #1



Peggy Mayer Justice of the Peace, Pct #1

| | 2016 | 2017 | 2018 | 2019 |
|--|-----------|-----------|-----------|-----------|
| Line Item and Description | Actual | Actual | Adopted | Requested |
| 12-115 | | | | |
| 401 Salary - Justice of the Peace, Precinct #1 | \$66,420 | \$66,420 | \$68,400 | \$65,420 |
| 402 Salary - Justice Court Clerk | 32,037 | 32,083 | 33,068 | 34,061 |
| 405 Salary - Part Time | | | | 5,000 |
| 408 Overtime/Comp Time Payout | 3,052 | 1,907 | 1,000 | 0 |
| 409 Travel Allowance | 1,500 | 1,500 | 2,000 | 2,000 |
| 410 Social Security Taxes | 7,880 | 7,796 | 7,992 | 8,146 |
| 411 Group Health Insurance | 18,949 | 20,515 | 22,702 | 17,918 |
| 412 County Retirement | 8,143 | 7,982 | 8,159 | 8,316 |
| 413 Worker's Compensation | 276 | 246 | 261 | 298 |
| 414 Unemployment Contribution | 85 | 54 | 37 | 43 |
| 443 Justice Court Jurors | 0 | 0 | 1,000 | 1,000 |
| | | | | |
| PAYROLL SUB-TOTAL | \$138,342 | \$138,503 | \$144,619 | \$142,202 |
| | | | | |
| 501 Office Supplies | \$4,655 | \$3,295 | \$6,000 | \$6,000 |
| 606 Court Costs - Other | 0 | 32 | 200 | 0 |
| 607 Data Processing Services | | | | 4,500 |
| 611 Insurance and Bond Premiums | 50 | 50 | 50 | 178 |
| 612 Conferences, Dues and Travel | 1,949 | 3,206 | 2,500 | 2,500 |
| 631 Autopsies Costs | 7,644 | 3,427 | 15,000 | 15,000 |
| 661 Repair & Maintenance of Equipment | 360 | 360 | 1,200 | 1,200 |
| 707 Furniture and Equipment | 0 | 0 | 800 | 0 |
| | | | | |
| OTHER SUB-TOTAL | \$14,658 | \$10,370 | \$25,750 | \$29,378 |
| | | | | |
| TOTAL JUSTICE OF THE PEACE, PCT #1 | \$153,000 | \$148,873 | \$170,369 | \$171,580 |

DeWitt County, Texas Budgeted Appropriations for the 2019 Fiscal Year General Fund - Justice of the Peace, Precinct #2



Blanca McBride Justice of the Peace, Pct. #2

| | 2016 | 2017 | 2018 | 2019 |
|--|-----------|-----------|-----------|-----------|
| Line Item and Description | Actual | Actual | Adopted | Requested |
| 12-116 | | | | |
| 401 Salary - Justice of the Peace, Precinct #2 | \$66,420 | \$66,420 | \$68,400 | \$65,420 |
| 402 Salary - Justice Court Clerk | 31,336 | 31,386 | 33,068 | 34,061 |
| 405 Salary - Part Time | | | | 5,000 |
| 408 Overtime/Comp Time Pay | 0 | 0 | 1,000 | 0 |
| 409 Travel Allowance | 2,400 | 2,400 | 3,000 | 3,000 |
| 410 Social Security Taxes | 7,662 | 7,666 | 8,068 | 8,222 |
| 411 Group Health Insurance | 18,949 | 20,515 | 22,702 | 17,918 |
| 412 County Retirement | 7,917 | 7,849 | 8,237 | 8,394 |
| 413 Worker's Compensation | 287 | 256 | 264 | 301 |
| 414 Unemployment Contribution | 76 | 50 | 37 | 43 |
| 443 Justice Court Jurors | 0 | 104 | 1,000 | 1,000 |
| PAYROLL SUB-TOTAL | \$135,047 | \$136,646 | \$145,776 | \$143,359 |
| 501 Office Supplies | \$1,440 | \$1,616 | \$3,000 | \$3,000 |
| 601 Contract Services | 6,000 | 6,000 | 6,000 | 6,000 |
| 607 Data Processing Services | | | | 3,000 |
| 611 Insurance and Bond Premiums | 0 | 0 | 0 | 178 |
| 612 Conferences, Dues and Travel | 1,236 | 1,874 | 2,500 | 3,000 |
| 631 Autopsies Costs | 8,440 | 21,100 | 16,000 | 16,000 |
| 651 Utilities | 1,666 | 1,813 | 3,000 | 3,000 |
| 661 Repair & Maintenance of Equipment | 752 | 843 | 1,200 | 1,200 |
| 672 Postage | 186 | 135 | 300 | 300 |
| 707 Furniture and Equipment | 292 | 0 | 800 | 800 |
| OTHER SUB-TOTAL | \$20,012 | \$33,381 | \$32,800 | \$36,478 |
| TOTAL JUSTICE OF THE PEACE, PCT #2 | \$155,059 | \$170,027 | \$178,576 | \$179,837 |

DeWitt County, Texas Budgeted Appropriations for the 2019 Fiscal Year General Fund - Information Technology

| | 2016 | 2017 | 2018 | 2019 |
|---------------------------------------|-----------|-----------|-----------|-----------|
| Line Item and Description | Actual | Actual | Adopted | Requested |
| 12-117 | | | | |
| 401 Salary - Information Technology | \$60,420 | \$60,420 | \$62,220 | \$64,074 |
| 402 Salary - Technician | 30,584 | 32,494 | 39,097 | 40,434 |
| 408 Overtime/Comp Time Pay | 69 | 275 | 5,000 | 5,000 |
| 410 Social Security Taxes | 6,967 | 7,129 | 8,133 | 8,377 |
| 411 Group Health Insurance | 16,596 | 20,515 | 22,702 | 17,918 |
| 412 County Retirement | 7,200 | 7,300 | 8,303 | 8,553 |
| 413 Worker's Compensation | 280 | 304 | 319 | 329 |
| 414 Unemployment Contribution | 221 | 148 | 117 | 120 |
| | | | | |
| PAYROLL SUB-TOTAL | \$122,337 | \$128,585 | \$145,891 | \$144,805 |
| | | | | |
| 501 Office Supplies | \$873 | \$1,370 | \$1,000 | \$1,000 |
| 607 Data Processing Services | 94,048 | 76,668 | 75,000 | 57,000 |
| 612 Conferences, Dues & Travel | 4,930 | 1,257 | 5,000 | 5,000 |
| 633 Internet Services | 28,732 | 23,527 | 35,000 | 45,000 |
| 661 Repair & Maintenance of Equipment | 178 | 4,545 | 58,000 | 64,000 |
| 663 Webmail & Email Services | 0 | 3,008 | 3,000 | 3,000 |
| 707 Furniture & Equipment | 390,586 | 61,311 | 360,000 | 145,000 |
| 927 Contingent & Uncommitted | 15,629 | 32,331 | 100,000 | 0 |
| | | | | |
| OTHER SUB-TOTAL | \$534,976 | \$204,017 | \$637,000 | \$320,000 |
| | | | | |
| TOTAL INFORMATION TECHNOLOGY | \$657,313 | \$332,602 | \$782,891 | \$464,805 |

DeWitt County, Texas Budgeted Appropriations for the 2019 Fiscal Year General Fund - Elections

| | 2016 | 2017 | 2018 | 2019 |
|---|-----------|-----------|-----------|-----------|
| Line Item and Description | Actual | Actual | Adopted | Requested |
| 12-121 | | | | |
| 401 Salary - County Elections Administrator | \$30,821 | \$37,595 | \$39,890 | \$39,576 |
| 405 Salary - Election Administrator Assistant | 21,605 | 19,522 | 24,110 | 20,120 |
| 406 Election Judges and Clerks | 15,018 | 7,789 | 9,000 | 9,000 |
| 410 Social Security Taxes | 4,094 | 4,949 | 5,584 | 5,255 |
| 411 Group Health Insurance | 0 | 10,258 | 11,351 | 8,959 |
| 412 County Retirement | 4,144 | 4,475 | 4,998 | 4,662 |
| 413 Worker's Compensation | 225 | 190 | 219 | 206 |
| 414 Unemployment | 130 | 92 | 80 | 76 |
| | | | | |
| PAYROLL SUB-TOTAL | \$76,037 | \$84,870 | \$95,232 | \$87,854 |
| | | | | |
| 501 Office Supplies | \$706 | \$394 | \$1,000 | \$1,000 |
| 518 Election Supplies | 6,186 | 8,507 | 7,000 | 8,000 |
| 607 Data Processing Services | 11,693 | 3,134 | 20,000 | 16,000 |
| 611 Insurance & Bond Premiums | 317 | 235 | 235 | 235 |
| 612 Conferences, Dues & Travel | 1,235 | 2,020 | 2,000 | 2,100 |
| 641 Voter Registrar Expense | 11,569 | 252 | 1,000 | 1,000 |
| 661 Repair & Maintenance of Equipment | 2,541 | 519 | 3,000 | 3,000 |
| 670 Voting Facility Rental | 84 | 130 | 200 | 200 |
| 690 Miscellaneous Services and Charges | 317 | 555 | 575 | 600 |
| 707 Furniture and Equipment | 7,432 | 394,511 | 0 | 500 |
| | | | | |
| OTHER SUB-TOTAL | \$42,080 | \$410,257 | \$35,010 | \$32,635 |
| | | | | |
| TOTAL ELECTIONS | \$118,117 | \$495,127 | \$130,242 | \$120,489 |

DeWitt County, Texas Budgeted Appropriations for the 2019 Fiscal Year General Fund - County Auditor



Carrie Rea County Auditor

| | 2016 | 2017 | 2018 | 2019 |
|--|------------------|------------------|------------------|-------------------------|
| Line Item and Description | Actual | Actual | Adopted | Requested |
| 12-131 | | | | |
| 401 Salary - County Auditor | \$70,483 | \$70,483 | \$72,598 | \$75,000 |
| 402 Salary - Assistants | 110,185 | 103,261 | 116,231 | 113,337 |
| 409 Overtime/Comp Time Payout | 399 | 418 | 500 | 500 |
| 410 Social Security Taxes | 13,852 | 13,324 | 14,484 | 14,446 |
| 411 Group Health Insurance | 28,423 | 30,773 | 34,053 | 26,877 |
| 412 County Retirement | 14,313 | 13,642 | 14,787 | 14,748 |
| 413 Worker's Compensation | 530 | 439 | 473 | 529 |
| 414 Unemployment Contribution | 441 | 276 | 208 | 209 |
| | \$000 000 | \$000.010 | \$050.004 | () |
| PAYROLL SUB-TOTAL | \$238,626 | \$232,616 | \$253,334 | \$245,646 |
| 501 Office Supplies | \$2,665 | \$1,404 | \$2,000 | \$1,500 |
| 607 Data Processing Services | 2,548 | 2,549 | 3,000 | 3,000 |
| 611 Insurance and Bond Premiums | 93 | 0 | 100 | 0 |
| 612 Conferences, Dues and Travel | 3,592 | 4,554 | 4,000 | 4,000 |
| 661 Repair & Maintenance of Equipment | 591 | 538 | 700 | 700 |
| 690 Miscellaneous Services and Charges | 435 | 435 | 500 | 500 |
| 707 Furniture and Equipment | 214 | 0 | 500 | 1,000 |
| | | | | |
| OTHER SUB-TOTAL | \$10,138 | \$9,480 | \$10,800 | \$10,700 |
| TOTAL COUNTY AUDITOR | \$248,764 | \$242,096 | \$264,134 | \$256,346 |

DeWitt County, Texas Budgeted Appropriations for the 2019 Fiscal Year General Fund - County Treasurer



Carol Ann Martin County Treasurer

| 2016 | 2017 | 2018 | 2019 |
|-----------|---|---|---|
| Actual | Actual | Adopted | Requested |
| | | | |
| \$66,000 | \$66,000 | \$67,980 | \$70,020 |
| 79,698 | 77,479 | 80,213 | 81,578 |
| | | | 500 |
| 11,146 | 10,976 | 11,337 | 11,635 |
| 28,423 | 30,773 | 34,053 | 26,877 |
| 11,517 | 11,239 | 11,574 | 11,879 |
| 394 | 345 | 370 | 426 |
| 194 | 123 | 88 | 90 |
| | | | |
| \$197,372 | \$196,935 | \$205,615 | \$203,005 |
| | | | |
| \$1,391 | \$1,845 | \$3,000 | \$3,000 |
| 1,911 | 1,911 | 2,000 | 2,000 |
| 350 | 350 | 400 | 2,600 |
| 3,520 | 3,041 | 5,000 | 5,000 |
| 618 | 491 | 1,000 | 1,000 |
| 0 | 0 | 650 | 650 |
| 1,150 | 2,670 | 2,500 | 2,500 |
| | | | |
| \$8,940 | \$10,308 | \$14,550 | \$16,750 |
| | | | |
| \$206,312 | \$207,243 | \$220,165 | \$219,755 |
| | Actual \$66,000 79,698 11,146 28,423 11,517 394 194 \$197,372 \$1,391 1,911 350 3,520 618 0 1,150 \$8,940 | ActualActual\$66,000\$66,00079,69877,47911,14610,97628,42330,77311,51711,239394345194123\$197,372\$196,935\$1,391\$1,8451,9111,9113503503,5203,041618491001,1502,670\$8,940\$10,308 | ActualActualAdopted\$66,000\$66,000\$67,98079,69877,47980,21311,14610,97611,33728,42330,77334,05311,51711,23911,57439434537019412388\$197,372\$196,935\$205,615\$1,391\$1,845\$3,0001,9111,9112,0003503504003,5203,0415,0006184911,000006501,1502,6702,500\$8,940\$10,308\$14,550 |

DeWitt County, Texas Budgeted Appropriations for the 2019 Fiscal Year General Fund - Tax Assessor Collector



Susie Dreyer Tax Assessor Collector

| 2019 sted ,020 ,319 600 ,579 |
|---|
| ,020 ,319 600 |
| ,319 600 |
| ,319 600 |
| 600 |
| |
| 579 |
| |
| ,754 |
| ,989 |
| 717 |
| 205 |
| |
| ,183 |
| |
| ,100 |
| ,200 |
| 0 |
| ,425 |
| 0 |
| 0 |
| ,100 |
| ,000 |
| ,000 |
| ,000 |
| ,000 |
| |
| ,825 |
| |
| ,008 |
| |

DeWitt County, Texas Budgeted Appropriations for the 2019 Fiscal Year General Fund - County Attorney



Ray Reese County Attorney

| | 2016 | 2017 | 2018 | 2019 |
|--|-----------|-----------|-----------|-----------|
| Line Item and Description | Actual | Actual | Adopted | Requested |
| 12-137 | | | | |
| 401 Salary - County Attorney | \$67,440 | \$67,440 | \$69,463 | \$71,547 |
| 402 Salary - Secretary | 47,829 | 46,139 | 49,224 | 50,701 |
| 403 Salary - Supplement - TDHR Council | 1,200 | 0 | 0 | 0 |
| 404 Salary - State Salary Supplement | 23,333 | 23,333 | 23,333 | 23,333 |
| 405 Salary - Temporary | | | | 10,000 |
| 409 Overtime/Comp Time Payout | | | | 1,000 |
| 410 Social Security Taxes | 10,695 | 10,474 | 10,865 | 11,978 |
| 411 Group Health Insurance | 18,949 | 20,515 | 22,702 | 17,918 |
| 412 County Retirement | 11,051 | 10,724 | 11,092 | 12,229 |
| 413 Worker's Compensation | 41 | 43 | 57 | 78 |
| 414 Unemployment Contribution | 117 | 73 | 54 | 68 |
| PAYROLL SUB-TOTAL | \$180,655 | \$178,741 | \$186,790 | \$198,852 |
| 501 Office Supplies | \$2,595 | \$447 | \$2,500 | \$2,500 |
| 550 Video Recording Supplies | 0 | 0 | 400 | 400 |
| 607 Data Processing Services | 2,610 | 2,610 | 7,000 | 7,000 |
| 611 Insurance and Bond Premiums | 0 | 178 | 0 | 0 |
| 612 Conferences, Dues and Travel | 367 | 2,196 | 1,500 | 2,000 |
| 661 Repair & Maintenance of Equipment | 431 | 366 | 600 | 600 |
| 707 Furniture and Equipment | 1,500 | 0 | 0 | 0 |
| OTHER SUB-TOTAL | \$7,503 | \$5,797 | \$12,000 | \$12,500 |
| TOTAL COUNTY ATTORNEY | \$188,158 | \$184,538 | \$198,790 | \$211,352 |

DeWitt County, Texas Budgeted Appropriations for the 2019 Fiscal Year General Fund - Annex Building

| | 2016 | 2017 | 2018 | 2019 |
|--|----------|----------|----------|-----------|
| Line Item and Description | Actual | Actual | Adopted | Requested |
| 12-142 | | | | |
| 502 Cleaning Supplies | \$1,144 | \$1,108 | \$1,000 | \$1,000 |
| 505 Repair and Maintenance Materials | 33 | 42 | 3,000 | 3,000 |
| 509 Miscellaneous Supplies | 0 | 0 | 500 | 500 |
| 601 Contract Services | 1,568 | 1,605 | 2,000 | 2,000 |
| 611 Insurance and Bond Premiums | 3,235 | 3,272 | 3,500 | 3,600 |
| 651 Utilities | 15,463 | 16,638 | 19,000 | 19,000 |
| 657 Repair and Maintenance of Building | 0 | 0 | 2,000 | 2,000 |
| 658 Plumbing Repairs | 0 | 0 | 2,000 | 2,000 |
| 661 Repair & Maintenance of Equipment | 2,775 | 18,959 | 20,000 | 20,000 |
| 690 Miscellaneous Services and Charges | 0 | 0 | 200 | 200 |
| TOTAL ANNEX BUILDING | \$24,218 | \$41,624 | \$53,200 | \$53,300 |

DeWitt County, Texas Budgeted Appropriations for the 2019 Fiscal Year General Fund - Courthouse Building

| | 2016 | 2017 | 2018 | 2019 |
|--|-----------|-----------|-----------|-----------|
| Line Item and Description | Actual | Actual | Adopted | Requested |
| 12-143 | | | | |
| 401 Salary - Superintendent | \$45,207 | \$43,906 | \$46,101 | \$47,471 |
| 402 Salary - Janitor | 34,794 | 33,580 | 35,142 | 36,815 |
| 408 Overtime/Comp Time Payout - Superintendent | 8,719 | 8,003 | 9,000 | 9,000 |
| 409 Overtime/Comp Time Payout - Janitor | 1,028 | 813 | 3,000 | 3,000 |
| 410 Social Security Taxes | 6,866 | 6,602 | 7,133 | 7,366 |
| 411 Group Health Insurance | 18,949 | 20,515 | 22,702 | 17,918 |
| 412 County Retirement | 7,094 | 6,760 | 7,282 | 7,520 |
| 413 Worker's Compensation | 2,083 | 2,122 | 2,219 | 2,552 |
| 414 Unemployment Contribution | 219 | 137 | 103 | 106 |
| | | | | |
| PAYROLL SUB-TOTAL | \$124,959 | \$122,438 | \$132,682 | \$131,748 |
| 502 Cleaning Supplies | \$2,261 | \$3,203 | \$2,500 | \$2,500 |
| 503 Vehicle Fuel and Lubricants | 33 | 33 | 100 | 100 |
| 505 Repair and Maintenance Materials | 4,829 | 3,373 | 10,000 | 10,000 |
| 509 Miscellaneous Supplies | 471 | 944 | 2,000 | 2,000 |
| 510 Hand Tools | 0 | 0 | 200 | 200 |
| 513 Uniforms | 1,391 | 1,255 | 2,000 | 2,000 |
| 601 Contract Services | 3,465 | 2,476 | 13,000 | 13,000 |
| 611 Insurance and Bond Premiums | 21,354 | 21,687 | 26,000 | 26,000 |
| 651 Utilities | 61,507 | 60,782 | 70,000 | 70,000 |
| 657 Repair & Maintenance of Building | 2,092 | 2,169 | 20,000 | 20,000 |
| 658 Plumbing Repairs | 0 | 0 | 2,000 | 2,000 |
| 661 Repair and Maintenance of Equipment | 34,952 | 54,343 | 60,000 | 70,000 |
| 664 Elevator Maintenance and Repairs | 6,626 | 6,032 | 6,500 | 7,000 |
| 690 Miscellaneous Services and Charges | 0 | 0 | 1,000 | 1,000 |
| 707 Furniture and Equipment | 383 | 0 | 6,000 | 6,000 |
| OTHER SUB-TOTAL | \$139,364 | \$156,297 | \$221,300 | \$231,800 |
| TOTAL COURTHOUSE BUILDING | \$264,323 | \$278,735 | \$353,982 | \$363,548 |

DeWitt County, Texas Budgeted Appropriations for the 2019 Fiscal Year General Fund - Jail Building

| | 2016 | 2017 | 2018 | 2019 |
|---|-----------|-----------|-----------|-----------|
| Line Item and Description | Actual | Actual | Adopted | Requested |
| 12-144 | | | | |
| 502 Cleaning Supplies | \$2,397 | \$5,487 | \$5,000 | \$5,000 |
| 505 Repair and Maintenance Materials | 9,236 | 6,515 | 12,000 | 12,000 |
| 509 Miscellaneous Supplies | 3,020 | 3,873 | 5,000 | 5,000 |
| 521 Generator Expense | 36 | 1,415 | 2,500 | 2,500 |
| 601 Contract Services | 1,599 | 774 | 1,200 | 1,200 |
| 611 Insurance and Bond Premiums | 17,342 | 17,613 | 19,000 | 19,000 |
| 651 Utilities | 158,359 | 164,180 | 180,000 | 185,000 |
| 657 Repair & Maintenance of Building | 4,770 | 3,409 | 7,000 | 7,000 |
| 658 Plumbing Repairs | 467 | 796 | 3,500 | 3,500 |
| 661 Repair and Maintenance of Equipment | 20,259 | 22,711 | 18,000 | 30,000 |
| 690 Miscellaneous Services and Charges | 8,691 | 8,516 | 2,000 | 5,000 |
| 707 Furniture and Equipment | 0 | 37,953 | 10,000 | 5,000 |
| TOTAL JAIL BUILDING | \$226,176 | \$273,242 | \$265,200 | \$280,200 |

DeWitt County, Texas Budgeted Appropriations for the 2019 Fiscal Year General Fund - Lawn and Yard Maintenance

| | 2016 | 2017 | 2018 | 2019 |
|---------------------------------|---------|---------|----------|-----------|
| Line Item and Description | Actual | Actual | Adopted | Requested |
| 12-147 | | | | |
| 509 Miscellaneous Supplies | \$47 | \$0 | \$1,000 | \$1,000 |
| 601 Contract Services | 4,675 | 4,750 | 9,000 | 9,000 |
| 658 Plumbing Repairs | 1,155 | 0 | 2,500 | 2,500 |
| | | | | |
| TOTAL LAWN AND YARD MAINTENANCE | \$5,877 | \$4,750 | \$12,500 | \$12,500 |

DeWitt County, Texas Budgeted Appropriations for the 2019 Fiscal Year General Fund - Constable, Precinct #1



Kelly Phelps Constable Precinct #1

| | 2016 | 2017 | 2018 | 2019 |
|---------------------------------------|----------|----------|----------|-----------|
| Line Item and Description | Actual | Actual | Adopted | Requested |
| 12-151 | | | | |
| 401 Salary - Constable Precinct #1 | \$24,000 | \$43,486 | \$24,720 | \$25,462 |
| 403 Salary - Traffic Patrol Stipend | | | 20,070 | 20,070 |
| 410 Social Security Taxes | 1,836 | 3,327 | 3,426 | 3,483 |
| 411 Group Health Insurance | 9,475 | 10,258 | 11,351 | 8,959 |
| 412 County Retirement | 1,897 | 3,406 | 3,498 | 3,556 |
| 413 Worker's Compensation | 337 | 623 | 619 | 688 |
| | | | | |
| PAYROLL SUB-TOTAL | \$37,545 | \$61,100 | \$63,684 | \$62,218 |
| | | | | |
| 503 Vehicle Fuel and Lubricants | \$1,661 | \$2,189 | \$4,000 | \$4,000 |
| 509 Miscellaneous Supplies | 634 | 758 | 1,000 | 1,000 |
| 513 Uniforms | 1,377 | 1,549 | 1,250 | 1,250 |
| 607 Data Processing Services | 1,039 | 1,169 | 1,280 | 1,280 |
| 611 Insurance and Bond Premiums | 168 | 730 | 600 | 600 |
| 612 Conferences, Dues and Travel | 995 | 2,574 | 2,500 | 2,500 |
| 661 Repair & Maintenance of Equipment | 2,292 | 3,312 | 3,000 | 3,000 |
| 706 Motor Vehicles | 35,110 | 0 | 0 | 0 |
| 707 Furniture and Equipment | 0 | 554 | 0 | 0 |
| 710 Radio and Vehicle Equipment | 10,335 | 1,921 | 1,000 | 7,650 |
| | | | | |
| OTHER SUB-TOTAL | \$53,611 | \$14,756 | \$14,630 | \$21,280 |
| | | | | |
| TOTAL CONSTABLE, PRECINCT #1 | \$91,156 | \$75,856 | \$78,314 | \$83,498 |

Traffic Patrol is an elective service outside the scope of constitutional duties of a constable. Annual appropriation is subject to the need for such services; and a mutual agreement of commissioners court and the constable to perform the additional service in order to qualify for the stipend.

DeWitt County, Texas Budgeted Appropriations for the 2019 Fiscal Year General Fund - Constable, Precinct #2



Steve Wehlman Constable Precinct #2

| | 2016 | 2017 | 2018 | 2019 |
|---------------------------------------|----------|----------|----------|-----------|
| Line Item and Description | Actual | Actual | Adopted | Requested |
| 12-152 | | | • | · · · · |
| 401 Salary - Constable Precinct #2 | \$24,000 | \$24,000 | \$24,720 | \$25,462 |
| 402 Salary - Bailiff Services | 77 | 0 | 0 | 0 |
| 403 Salary - Traffic Patrol Stipend | | | 20,070 | 0 |
| 409 Travel Allowance | 8,250 | 8,250 | 0 | 0 |
| 410 Social Security Taxes | 2,473 | 2,467 | 3,426 | 1,948 |
| 411 Group Health Insurance | 9,474 | 10,258 | 11,351 | 8,959 |
| 412 County Retirement | 2,555 | 2,526 | 3,498 | 1,989 |
| 413 Worker's Compensation | 451 | 463 | 619 | 384 |
| PAYROLL SUB-TOTAL | \$47,280 | \$47,964 | \$63,684 | \$38,742 |
| 503 Vehicle Fuel and Lubricants | | | \$4,000 | \$1,000 |
| 509 Miscellaneous Supplies | 0 | 0 | 1,000 | 1,000 |
| 513 Uniforms | | | 800 | 400 |
| 611 Insurance and Bond Premiums | 112 | 289 | 600 | 500 |
| 612 Conferences, Dues and Travel | 60 | 60 | 300 | 0 |
| 661 Repair & Maintenance of Equipment | 0 | 0 | 3,000 | 3,000 |
| 707 Furniture and Equipment | 0 | 0 | 0 | 0 |
| 710 Radio and Vehicle Equipment | 110 | 0 | 1,000 | 1,000 |
| OTHER SUB-TOTAL | \$282 | \$349 | \$10,700 | \$6,900 |
| TOTAL CONSTABLE, PRECINCT #2 | \$47,562 | \$48,313 | \$74,384 | \$45,642 |

Traffic Patrol is an elective service outside the scope of constitutional duties of a constable. Annual appropriation is subject to the need for such services; and a mutual agreement of commissioners court and the constable to perform the additional service in order to qualify for the stipend.

DeWitt County, Texas Budgeted Appropriations for the 2019 Fiscal Year General Fund - Sheriff



Carl Bowen County Sheriff

| | 2016 | 2017 | 2018 | 2019 |
|---|-------------|-------------|-------------|-------------|
| Line Item and Description | Actual | Actual | Adopted | Requested |
| 12-154 | | | | |
| 401 Salary - Sheriff | \$66,420 | \$66,420 | \$68,400 | \$70,440 |
| 402 Salary - Secretary | 39,509 | 39,039 | 40,438 | 42,648 |
| 403 Salary - Deputies | 773,797 | 726,637 | 812,664 | 980,626 |
| 405 Salary - Dispatchers | 219,061 | 205,212 | 265,679 | 275,484 |
| 406 Overtime/Comp Time Payout - Secretary | 0 | 748 | 300 | 300 |
| 407 Overtime/Comp Time & Holidays - Deputies | 73,844 | 51,231 | 60,000 | 60,000 |
| 409 Overtime/Comp Time & Holidays - Dispatchers | 35,975 | 37,759 | 20,000 | 20,000 |
| 410 Social Security Taxes | 93,686 | 87,465 | 100,385 | 114,348 |
| 411 Group Health Insurance | 224,329 | 226,196 | 305,536 | 259,811 |
| 412 County Retirement | 96,809 | 89,572 | 102,517 | 116,772 |
| 413 Worker's Compensation | 14,102 | 14,462 | 14,870 | 18,359 |
| 414 Unemployment Contribution | 2,855 | 1,733 | 1,369 | 1,567 |
| 415 Salary - Part-Time Clerk/Secretary | 12,321 | 13,627 | 16,760 | 17,263 |
| 419 Salary - Part-Time Deputy | | 2,480 | 28,400 | 28,400 |
| PAYROLL SUB-TOTAL | \$1,652,708 | \$1,562,581 | \$1,837,318 | \$2,006,018 |
| 501 Office Supplies | \$12,248 | \$14,842 | \$15,000 | \$17,500 |
| 503 Vehicle Fuel and Lubricants | 45,463 | 55,224 | 65,000 | 90,000 |
| 505 Repair & Maintenance Materials | 3,925 | 2,437 | 4,100 | 4,000 |
| 509 Miscellaneous Supplies | 4,720 | 4,107 | 6,000 | 5,000 |
| 513 Uniforms | 12,198 | 13,534 | 8,000 | 16,000 |
| 607 Data Processing Services | | | | 61,700 |
| 611 Insurance and Bond Premiums | 8,615 | 11,015 | 10,500 | 12,000 |
| 612 Conferences, Dues and Travel | 11,229 | 10,000 | 10,000 | 13,000 |
| 660 Copier Lease and Maintenance | 7,751 | 5,489 | 10,000 | 0 |
| 661 Repair & Maintenance of Equipment | 42,948 | 29,215 | 25,000 | 38,000 |
| 690 Miscellaneous Services and Charges | 15,318 | 10,114 | 20,000 | 15,000 |
| 691 Pre-Employment Physicals | 848 | 2,314 | 2,500 | 3,500 |
| 695 Investigation Costs | 9,888 | 14,092 | 20,000 | 20,000 |
| 706 Motor Vehicles | 103,275 | 69,618 | 83,500 | 136,000 |
| 707 Furniture and Equipment | 12,961 | 2,887 | 25,500 | 25,000 |
| 710 Radio and Vehicle Equipment | 47,761 | 18,220 | 38,000 | 18,400 |
| 725 Communications Tower Project | | | | 350,000 |
| OTHER SUB-TOTAL | \$339,148 | \$263,108 | \$343,100 | \$825,100 |
| TOTAL SHERIFF | \$1,991,856 | \$1,825,689 | \$2,180,418 | \$2,831,118 |

DeWitt County, Texas Budgeted Appropriations for the 2019 Fiscal Year General Fund - Operation of Jail

| Line Item and Description 12-155 | 2016 Actual | 2017 Actual | 2018 Adopted | 2019 Requested |
|---|----------------|------------------|-----------------|-------------------|
| 404 Salary - Jailers | 1,017,881 | 999,378 | 1,082,149 | 1,170,580 |
| 406 Salary - Part-Time Jailers | 8,955 | 999,378 7,395 | 15,000 | 15,000 |
| 408 Overtime/Comp Time Payout - Jailers | 91,062 | 109,191 | 70,000 | 70,000 |
| 410 Social Security Taxes | 85,519 | 85,451 | 89,287 | 96,052 |
| 411 Group Health Insurance | 224,950 | 243,496 | 295,126 | 241,893 |
| 412 County Retirement | 88,369 | 87,489 | 91,154 | 98,061 |
| 413 Worker's Compensation | 15,984 | 16,091 | 16,690 | 18,959 |
| 414 Unemployment Contribution | 2,686 | 1,743 | 1,284 | 1,381 |
| PAYROLL SUB-TOTAL | \$1,535,406 | \$1,550,234 | \$1,660,690 | \$1,711,926 |
| 501 Office Supplies | \$2,681 | \$3,453 | \$4,000 | \$4,000 |
| 502 Cleaning Supplies | 5,395 | 4,720 | 5,000 | 5,000 |
| 506 Jailer Supplies | 2,135 | 1,186 | 2,000 | 2,000 |
| 509 Miscellaneous Supplies | 3,518 | 1,908 | 500 | 1,000 |
| 511 Food for Prisoners | 207,156 | 229,096 | 243,000 | 250,000 |
| 512 Kitchen Supplies | 9,300 | 9,952 | 6,000 | 8,000 |
| 513 Uniforms | 5,193 | 8,005 | 7,000 | 2,000 |
| 520 Laundry Supplies | 1,380 | 2,052 | 2,000 | 4,000 |
| 607 Data Processing Services | 20,705 | 23,112 | 30,000 | 4,000 |
| 612 Conferences, Dues and Travel | 4,970 | 2,627 | 8,500 | 8,500 |
| 690 Miscellaneous Services and Charges | 3,253 | 4,810 | 4,000 | 8,000 |
| 691 Pre-Employment Physicals | 3,228 | 2,260 | 2,000 | 2,000 |
| 707 Furniture, Fixtures and Equipment | 1,768 | 3,166 | 5,000 | 2,000 |
| 883 Third Party Medical Contractor | 172,258 | 196,956 | 220,000 | 189,039 |
| 884 Prisoner Medical | 3,331 | 26,110 | 50,000 | 50,000 |
| OTHER SUB-TOTAL | \$446,271 | \$519,413 | \$589,000 | \$539,539 |
| TOTAL OPERATION OF JAIL | \$1,981,677 | \$2,069,647 | \$2,249,690 | \$2,251,465 |

DeWitt County, Texas Budgeted Appropriations for the 2019 Fiscal Year General Fund - Corrections

| | 2016 | 2017 | 2018 | 2019 |
|---------------------------------------|-----------|-----------|-----------|-----------|
| Line Item and Description | Actual | Actual | Adopted | Requested |
| 12-156 | | | | |
| | | | | |
| 509 Miscellaneous Supplies | \$0 | \$0 | \$150 | \$150 |
| 661 Repair & Maintenance of Equipment | 0 | 0 | 250 | 250 |
| 707 Furniture and Equipment | 0 | 0 | 1,000 | 1,000 |
| 909 Juvenile Probation Services | 266,407 | 285,700 | 286,202 | 275,000 |
| | | | | |
| OTHER SUB-TOTAL | \$266,407 | \$285,700 | \$287,602 | \$276,400 |
| | | | | |
| TOTAL CORRECTIONS | \$266,407 | \$285,700 | \$287,602 | \$276,400 |

DeWitt County, Texas Budgeted Appropriations for the 2019 Fiscal Year General Fund - Other Protection

| | 2016 | 2017 | 2018 | 2019 |
|--|-----------|-----------|-----------|-----------|
| Line Item and Description | Actual | Actual | Adopted | Requested |
| 12-158 | | | | |
| 401 Salary - EMC, LEPC, Safety | \$35,485 | \$48,420 | \$49,860 | \$51,344 |
| 409 Overtime/Comp Time Payout | 508 | 11,904 | 7,000 | 7,000 |
| 410 Social Security Taxes | 2,754 | 4,615 | 4,350 | 4,463 |
| 411 Group Health Insurance | 6,274 | 10,258 | 11,351 | 8,959 |
| 412 County Retirement | 2,845 | 4,722 | 4,441 | 4,557 |
| 413 Worker's Compensation | 179 | 133 | 142 | 163 |
| 414 Unemployment | 90 | 93 | 63 | 65 |
| PAYROLL SUB-TOTAL | \$48,135 | \$80,145 | \$77,207 | \$76,551 |
| 501 Office Supplies | \$144 | \$1,034 | \$1,500 | \$1,500 |
| 503 Vehicle Fuel & Lubricants | 0 | 367 | 5,000 | 5,000 |
| 513 Uniforms | | | 500 | 500 |
| 517 Training Supplies | 0 | 35 | 1,500 | 1,500 |
| 611 Insurance & Bond Premiums | | | 550 | 500 |
| 612 Conferences, Dues & Travel - EMC | 4,739 | 5,896 | 6,000 | 7,000 |
| 615 Conferences, Dues & Travel - Flood Pl Adm | 125 | 0 | 3,000 | 3,000 |
| 643 Reverse 911 Emergency Services | 6,836 | 3,036 | 11,790 | 12,000 |
| 655 Engineering Services for Flood Plain Permits | 10,383 | 9,065 | 11,000 | 12,000 |
| 661 Repair & Maintenance of Equipment | 408 | 17 | 2,000 | 2,000 |
| 671 Hazard Mitigation Action Plan Development | 52,500 | 7,000 | 10,500 | 1,400 |
| 684 North Cuero Watershed Contribution | 40,000 | 10,000 | 10,000 | 2,500 |
| 707 Furniture and Equipment | 0 | 0 | 15,000 | 15,000 |
| 715 LEPC Grant Program 582-17-71524 | | 86,887 | 3,152 | 0 |
| OTHER SUB-TOTAL | \$115,135 | \$123,337 | \$81,492 | \$63,900 |
| TOTAL OTHER PROTECTION | \$163,270 | \$203,482 | \$158,699 | \$140,451 |

DeWitt County, Texas Budgeted Appropriations for the 2019 Fiscal Year General Fund - Health, Welfare & Community Services

| | 2016 | 2017 | 2018 | 2019 |
|--|-----------|-----------|-----------|-----------|
| Line Item and Description | Actual | Actual | Adopted | Requested |
| 12-181 | | | | |
| 614 Soil & Water Conservation Srv Contribution | \$5,000 | \$5,000 | \$5,000 | \$5,000 |
| 626 Animal/Rabies Control - Interlocal | 1,200 | 0 | 2,500 | 2,500 |
| 675 Senior Citizens Nutrition Program | 10,000 | 10,000 | 10,000 | 10,000 |
| 676 Child Welfare Board Contribution | 5,000 | 5,000 | 5,000 | 5,000 |
| 678 CASA | 7,500 | 7,500 | 7,500 | 7,500 |
| 682 VFD Fire Calls & Mutual Aid | 43,000 | 67,800 | 50,000 | 50,000 |
| 688 Indigent Burial Expense | 0 | 700 | 2,000 | 2,000 |
| 982 Cuero/DeWitt County Health Department | 103,901 | 121,375 | 118,530 | 110,761 |
| | | | | |
| TOTAL HEALTH AND WELFARE SERVICES | \$175,601 | \$217,375 | \$200,530 | \$192,761 |

DeWitt County, Texas Budgeted Appropriations for the 2019 Fiscal Year General Fund - Agrilife Extension

| | 2016 | 2017 | 2018 | 2019 |
|---|-----------|-----------|-----------|-----------|
| Line Item and Description | Actual | Actual | Adopted | Requested |
| 12-190 | | | | |
| 401 Salary - Agrilife Extension Agents Supplement | \$32,966 | \$32,966 | \$33,930 | \$34,924 |
| 402 Salary - Secretary | 39,509 | 38,113 | 39,763 | 41,651 |
| 405 Salary - Relief Help | 776 | 920 | 1,000 | 1,000 |
| 407 Overtime/Comp Time Payout | 0 | 215 | 500 | 500 |
| 408 Travel Allowance - FCS Agent | 4,500 | 6,500 | 6,500 | 6,500 |
| 409 Travel Allowance - AG Agent | 9,000 | 9,000 | 9,000 | 9,000 |
| 410 Social Security Taxes | 6,636 | 6,711 | 6,938 | 7,158 |
| 411 Group Health Insurance | 9,474 | 10,258 | 11,351 | 8,959 |
| 412 County Retirement | 3,123 | 3,002 | 3,145 | 3,292 |
| 413 Worker's Compensation | 108 | 95 | 103 | 122 |
| 414 Unemployment Contribution | 99 | 62 | 45 | 47 |
| PAYROLL SUB-TOTAL | \$106,191 | \$107,842 | \$112,275 | \$113,153 |
| 501 Office Supplies | \$1,552 | \$1,394 | \$1,750 | \$1,750 |
| 612 Conferences, Dues and Travel - AG Agent | 1,531 | 2,257 | 3,500 | 3,500 |
| 615 Conferences, Dues and Travel - FCS Agent | 2,471 | 1,058 | 3,500 | 3,500 |
| 627 Animal Control Trapper | 8,000 | 6,800 | 8,000 | 8,000 |
| 661 Repair & Maintenance of Equipment | 4,651 | 4,695 | 5,000 | 5,000 |
| 707 Furniture and Equipment | 900 | 1,670 | 1,500 | 1,500 |
| OTHER SUB-TOTAL | \$19,105 | \$17,874 | \$23,250 | \$23,250 |
| TOTAL COOPERATIVE EXTENSION | \$125,296 | \$125,716 | \$135,525 | \$136,403 |

| TOTAL APPROPRIATIONS AND TRANSFERS - | \$18,951,291 | \$10,709,121 | \$10,722,669 | \$11,427,831 |
|--------------------------------------|--------------|--------------|--------------|--------------|
| GENERAL FUND | | | | |



This page is left blank intentionally

DeWitt County, Texas Budgeted Revenues and Appropriations for the 2019 Fiscal Year Voting Equipment Fund

| | 2016 | 2017 | 2018 | 2019 |
|---|---------|---------|---------|-----------|
| Line Item and Description | Actual | Actual | Adopted | Requested |
| 17-100 | | | | |
| 301 State Comptroller | \$0 | \$0 | \$0 | \$0 |
| 302 Local Entity Contracts | 0 | 3,200 | 0 | 0 |
| 600 Interest Earnings | 56 | 13 | 0 | 0 |
| TOTAL REVENUES | \$56 | \$3,213 | \$0 | \$O |
| VOTING EQUIPMENT FUND | | | | |
| 17-170 | | | | |
| 661 Repair & Maintenance of Equipment | \$1,033 | \$8,386 | \$0 | \$0 |
| 707 Voting Equipment | 3,717 | 0 | 0 | 0 |
| 927 Contingent and Uncommitted | 0 | 0 | 0 | 0 |
| TOTAL APPROPRIATIONS VOTING EQUIPMENT FUND | \$4,750 | \$8,386 | \$0 | \$0 |

DeWitt County, Texas

Budgeted Revenues and Appropriations for the 2019 Fiscal Year

Road and Bridge - General Fund

| Line Item and Description | 2016 Actual | 2017 Actual | 2018 Adopted | 2019 Requested |
|--|----------------|----------------|-----------------|-------------------|
| 20-100 | Actual | Actual | Adopted | Requested |
| 120 Delinquent Ad Valorem Taxes | \$31,629 | \$24,635 | \$20,000 | \$20,000 |
| 130 Ad Valorem Taxes | 3,049,687 | 2,406,321 | 1,769,445 | 5,296,957 |
| 600 Interest Earnings | 15,671 | 12,350 | 9,000 | 9,000 |
| 640 Interlocal Consulting Services Agreement | 47,875 | 73,500 | 75,000 | 75,000 |
| 660 Miscellaneous Income | 4,218 | 938 | 500 | 500 |
| TOTAL REVENUES ROAD AND BRIDGE GENERAL FUND | \$3,149,080 | \$2,517,744 | \$1,873,945 | \$5,401,457 |
| 20-170 | | | | |
| 401 Salary - County Commissioners | \$265,260 | \$265,260 | \$273,180 | \$281,340 |
| 410 Social Security Taxes | 20,293 | 20,293 | 20,898 | 21,523 |
| 411 Group Health Insurance | 28,423 | 30,773 | 34,053 | 26,877 |
| 412 County Retirement | 20,968 | 20,778 | 21,335 | 21,973 |
| 413 Worker's Compensation | 905 | 972 | 1,011 | 1,041 |
| PAYROLL SUB-TOTAL | \$335,849 | \$338,076 | \$350,477 | \$352,754 |
| 501 Office Supplies | \$0 | \$0 | \$100 | \$100 |
| 607 Data Processing Services | 2,040 | 2,081 | 2,500 | 2,500 |
| 611 Insurance & Bond Premiums | 0 | 0 | 400 | 400 |
| 612 Conferences, Dues and Travel | 10,984 | 10,652 | 15,000 | 15,000 |
| 635 Mandated Publications | 4,459 | 2,035 | 4,000 | 4,000 |
| 640 Interlocal Consulting Services Agreement | 72,000 | 90,000 | 90,000 | 90,000 |
| 645 TAC Coverage Deductibles | 0 | 0 | 5,000 | 5,000 |
| 690 Miscellaneous Services & Charges | 1,167 | 1,372 | 1,600 | 1,600 |
| 901 Road and Bridge, Precinct #1 | 489,827 | 673,351 | 327,865 | 997,201 |
| 902 Road and Bridge, Precinct #2 | 612,283 | 841,688 | 409,831 | 1,495,802 |
| 903 Road and Bridge, Precinct #3 | 489,827 | 673,351 | 327,865 | 997,201 |
| 904 Road and Bridge, Precinct #4 | 857,197 | 1,178,364 | 573,764 | 1,495,802 |
| OTHER SUB-TOTAL | \$2,539,784 | \$3,472,894 | \$1,757,925 | \$5,104,606 |
| TOTAL APPROPRIATIONS | | | | |
| TOTAL ROAD & BRIDGE GENERAL FUND | \$2,875,633 | \$3,810,970 | \$2,108,402 | \$5,457,360 |
| FY 2016: Pct #1 - 20%; Pct #2 - 25%; Pct #3 - 2 FY 2017: Pct #1 - 20%; Pct #2 - 25%; Pct #3 - 2 | | | | |

FY 2018: Pct #1 - 20%; Pct #2 - 25%; Pct #3 - 20%; Pct #4 - 35%

FY 2019: Pct #1 - 20%; Pct #2 - 30%; Pct #3 - 20%; Pct #4 - 30%

DeWitt County, Texas Budgeted Revenues for the 2019 Fiscal Year Road and Bridge Fund - Precinct #1



Curtis Afflerbach Commissioner Precinct 1

| | 2016 | 2017 | 2018 | 2019 |
|--|-------------|-------------|-------------|-------------|
| Line Item and Description | Actual | Actual | Adopted | Requested |
| 21-100 | | | | |
| 321 Auto Registration | \$197,578 | \$204,404 | \$190,000 | \$190,000 |
| 322 Gross Axle Weight Fees | 67,877 | 54,784 | 60,000 | 60,000 |
| 333 Lateral Road Funds | 11,322 | 12,090 | 11,000 | 10,000 |
| 350 HB2521 Right of Way Royalty | | | 250,000 | 250,000 |
| 600 Interest Earnings | 69,218 | 93,506 | 50,000 | 75,000 |
| 610 Sale of Assets | 25,448 | 0 | 0 | 0 |
| 615 Oil and Gas Royalties | 0 | 0 | 0 | 0 |
| 620 Pipeline Crossing Fee | 54,250 | 17,716 | 10,000 | 15,000 |
| 660 Miscellaneous Income | 27,400 | 6,052 | 1,000 | 1,000 |
| 910 Road and Bridge General - Transfer | 489,827 | 673,351 | 327,865 | 997,201 |
| 920 Special Road and Bridge - Transfer | 398,608 | 547,445 | 286,555 | 217,886 |
| 930 County Road Repair and Flood - Transfer | 2,901,925 | 5,153,090 | 1,974,798 | 2,112,774 |
| TOTAL REVENUES AND TRANSFERS ROAD AND BRIDGE FUND - PCT. #1 | \$4,243,453 | \$6,762,438 | \$3,161,218 | \$3,928,861 |
| ROAD ARD DRIDGETOND = I OI, #I | | | | |

DeWitt County, Texas Budgeted Appropriations for the 2019 Fiscal Year Road and Bridge Fund - Precinct #1

| | 2016 | 2017 | 2018 | 2019 |
|---|-------------|-------------|-------------|-------------|
| Line Item and Description | Actual | Actual | Adopted | Requested |
| 21-171 | | | · | <u> </u> |
| 402 Salaries, Precinct Employees | \$392,607 | \$397,451 | \$414,343 | \$430,120 |
| 405 Salary - Part-Time | 17,025 | 18,963 | 22,496 | 26,129 |
| 409 Overtime/Comp Time Payout | 17,953 | 13,474 | 25,000 | 25,000 |
| 410 Social Security Taxes | 32,710 | 32,887 | 35,331 | 36,816 |
| 411 Group Health Insurance | 90,038 | 99,942 | 113,510 | 89,590 |
| 412 County Retirement | 33,802 | 33,673 | 36,070 | 37,586 |
| 413 Worker's Compensation | 10,131 | 10,189 | 10,715 | 11,791 |
| 414 Unemployment Contribution | 1,034 | 680 | 508 | 529 |
| PAYROLL SUB-TOTAL | \$595,300 | \$607,259 | \$657,973 | \$657,561 |
| 501 Office Supplies | \$115 | \$217 | \$300 | \$500 |
| 502 Cleaning Supplies | 1,150 | 1,423 | 1,500 | 1,500 |
| 503 Vehicle Fuel and Lubricants | 70,678 | 71,553 | 60,000 | 70,000 |
| 504 Batteries, Tires and Tubes | 15,382 | 14,003 | 25,000 | 25,000 |
| 505 Repair and Maintenance Materials | 62,519 | 57,485 | 60,000 | 60,000 |
| 507 ROW Maintenance, Supplies and Fencing | 6,690 | 13,427 | 30,000 | 30,000 |
| 508 Safety and First Aid Supplies | 1,942 | 1,391 | 1,500 | 2,000 |
| 509 Miscellaneous Supplies | 0 | 0 | 500 | 500 |
| 510 Hand Tools | 1,071 | 0 | 500 | 300 |
| 513 Uniforms | 4,350 | 4,690 | 6,000 | 8,000 |
| 601 Contract Services | 6,185 | 5,717 | 20,000 | 20,000 |
| 611 Insurance & Bond Premiums | 6,738 | 7,390 | 8,000 | 8,000 |
| 650 Telephone | | | | 600 |
| 651 Utilities | 5,118 | 5,443 | 6,000 | 5,000 |
| 661 Repair & Maintenance of Equipment | 103,484 | 73,366 | 85,000 | 85,000 |
| 690 Miscellaneous Services and Charges | 324 | 255 | 10,000 | 10,000 |
| 705 Purchase of Property | 0 | 62,571 | 45,000 | 10,000 |
| 706 Motor Vehicles | 34,634 | 44,289 | 45,000 | 45,000 |
| 707 Warehouse Fixtures and Equipment | 15,335 | 1,910 | 81,000 | 81,000 |
| 709 Other Equipment | 1,556 | 0 | 0 | 0 |
| 712 Road Equipment | 241,024 | 19,495 | 120,000 | 120,000 |
| 713 Roads and Bridges | 3,586,054 | 3,250,538 | 5,000,000 | 6,000,000 |
| OTHER SUB-TOTAL | \$4,164,349 | \$3,635,163 | \$5,605,300 | \$6,582,400 |
| TOTAL ROAD AND BRIDGE FUND - PCT. #1 | \$4,759,649 | \$4,242,422 | \$6,263,273 | \$7,239,961 |

DeWitt County, Texas Budgeted Revenues for the 2019 Fiscal Year Road and Bridge Fund - Precinct #2



James B. Pilchiek, Sr. Commissioner, Precinct 2

| | 2016 | 2017 | 2018 | 2019 |
|--|-------------|-------------|-------------|-------------|
| Line Itom and Description | Actual | Actual | | |
| Line Item and Description | Actual | Actual | Adopted | Requested |
| 22-100 | | | | |
| 321 Auto Registration | \$89,023 | \$79,926 | \$75,000 | \$75,000 |
| 322 Gross Axle Weight Fees | 16,435 | 10,971 | 15,000 | 14,000 |
| 333 Lateral Road Funds | 2,742 | 2,421 | 2,500 | 2,500 |
| 350 HB2521 Right of Way Royalty | | | 250,000 | 250,000 |
| 360 Public Assistance Grant 4223 PW208 | 3,881 | 0 | 0 | 0 |
| 600 Interest Earnings | 12,316 | 18,763 | 9,900 | 10,000 |
| 610 Sale of Assets | 34,359 | 15,113 | 1,000 | 1,000 |
| 615 Oil and Gas Royalties | 1,176 | 1,352 | 1,000 | 0 |
| 620 Pipeline Crossing Fees | 0 | 30,000 | 0 | 0 |
| 660 Miscellaneous Income | 0 | 1,087 | 0 | 0 |
| 900 Salary - Secretary 1/2 paid by Pct 3 - Transfer | 24,200 | 23,713 | 24,826 | 24,914 |
| 910 Road and Bridge General - Transfer | 612,283 | 841,688 | 409,831 | 1,495,802 |
| 920 Special Road and Bridge - Transfer | 497,496 | 683,257 | 357,644 | 271,939 |
| 930 County Road Repair and Flood - Transfer | 702,413 | 1,032,279 | 507,134 | 569,899 |
| TOTAL REVENUES AND TRANSFERS ROAD AND BRIDGE FUND - PCT. #2 | \$1,996,324 | \$2,740,570 | \$1,653,835 | \$2,715,054 |
| RUAD AND DRIDGE FUND - PUT. #2 | | | | |

DeWitt County, Texas Budgeted Appropriations for the 2019 Fiscal Year Road and Bridge Fund - Precinct #2

| | 2016 | 2017 | 2018 | 2019 |
|--|------------------|---------------|------------------|------------------|
| Line Item and Description | Actual | Actual | Adopted | Requested |
| 22-172 | | | | |
| 402 Salaries, Precinct Employees | \$347,365 | \$357,181 | \$374,626 | \$388,660 |
| 403 Salary - Secretary | 33,595 | 32,105 | 33,069 | 35,277 |
| 409 Overtime/Comp Time Payout | 2,099 | 509 | 1,000 | 1,000 |
| 410 Social Security Taxes | 29,304 | 29,820 | 31,265 | 32,508 |
| 411 Group Health Insurance | 89,190 | 100,882 | 113,510 | 89,590 |
| 412 County Retirement | 30,281 | 30,532 | 31,919 | 33,188 |
| 413 Worker's Compensation | 8,430 | 8,387 | 8,797 | 9,645 |
| 414 Unemployment Contribution | 932 | 617 | 450 | 467 |
| | 002 | 011 | 100 | |
| PAYROLL SUB-TOTAL | \$541,196 | \$560,033 | \$594,636 | \$590,335 |
| F01 Office Supplice | ¢1 020 | \$463 | \$2,500 | ¢2 000 |
| 501 Office Supplies | \$1,029 1,679 | ۶403 2,084 | \$2,500 2,500 | \$3,000 2,500 |
| 502 Cleaning Supplies 503 Vehicle Fuel and Lubricants | | | | |
| | 39,637 8,916 | 42,596 | 75,000 | 75,000 |
| 504 Batteries, Tires and Tubes | | 10,233 | 10,000 | 12,000 |
| 505 Repair and Maintenance Materials | 37,142 2,606 | 32,403 632 | 40,000 | 40,000 |
| 507 ROW Maintenance, Supplies & Fencing | 2,808 844 | | 7,000 | 7,000 |
| 508 Safety and First Aid Supplies | | 150 | 500 500 | 500 500 |
| 509 Miscellaneous Supplies 510 Hand Tools | 0 687 | 0 | | |
| | | 1,359 | 2,000 | 2,000 |
| 513 Uniforms | 4,453 | 4,641 | 5,300 | 6,500 |
| 611 Insurance & Bond Premiums | 7,306 | 7,842 | 8,000 | 8,900 |
| 650 Telephone 651 Utilities | E 007 | E 090 | 8 000 | 1,500 5,500 |
| | 5,087 | 5,080 | 8,000 | 5,500 |
| 661 Repair & Maintenance of Equipment | 25,006 188 | 22,238 187 | 55,000 | 55,000 1,500 |
| 690 Miscellaneous Services and Charges 706 Motor Vehicles | | | 1,500 | |
| | 19,028 27,925 | 33,000 | 30,000 | 0 |
| 707 Warehouse Fixtures and Equipment | , | 9,757 | 1,500 | 1,500 |
| 709 Other Equipment | 64,271 | 102,438 | 16,000 | 0 |
| 712 Road Equipment | 513,865 | 145,494 | 135,000 | 0 |
| 713 Roads and Bridges | 988,673 | 942,519 | 2,000,000 | 1,700,000 |
| OTHER SUB-TOTAL | \$1,748,342 | \$1,363,116 | \$2,400,300 | \$1,922,900 |
| TOTAL ROAD AND BRIDGE FUND - PCT. #2 | \$2,289,538 | \$1,923,149 | \$2,994,936 | \$2,513,235 |

DeWitt County, Texas Budgeted Revenues for the 2019 Fiscal Year Road and Bridge Fund - Precinct #3



James Kaiser Commissioner Precinct 3

| | 2016 | 2017 | 2018 | 2019 |
|--|-------------|-------------|-------------|-------------|
| Line Item and Description | Actual | Actual | Adopted | Requested |
| 23-100 | | | | |
| 321 Auto Registration | \$225,536 | \$204,109 | \$200,000 | \$200,000 |
| 322 Gross Axle Weight Fees | 61,494 | 41,973 | 60,000 | 50,000 |
| 333 Lateral Road Funds | 10,257 | 9,263 | 9,000 | 9,000 |
| 350 HB2521 Right of Way Royalty | | | 250,000 | 250,000 |
| 600 Interest Earnings | 79,002 | 75,763 | 60,000 | 60,000 |
| 610 Sale of Assets | 0 | 11,976 | 1,000 | 0 |
| 615 Oil and Gas Royalties | 216 | 140 | 0 | 0 |
| 620 Pipeline Crossing Fees | 34,028 | 16,768 | 10,000 | 10,000 |
| 660 Miscellaneous Income | 7,158 | 0 | 0 | 0 |
| 910 Road and Bridge General - Transfer | 489,827 | 673,351 | 327,865 | 997,201 |
| 920 Special Road and Bridge - Transfer | 814,243 | 1,118,276 | 585,350 | 445,079 |
| 930 County Road Repair and Flood - Transfer | 2,628,268 | 3,947,443 | 1,800,623 | 2,167,792 |
| TOTAL REVENUES AND TRANSFERS ROAD AND BRIDGE FUND - PCT. #3 | \$4,350,029 | \$6,099,062 | \$3,303,838 | \$4,189,072 |

64

DeWitt County, Texas Budgeted Appropriations for the 2019 Fiscal Year Road and Bridge Fund - Precinct #3

| | 2016 | 2017 | 2018 | 2019 |
|---|-------------|-------------|-------------|-------------|
| Line Item and Description | Actual | Actual | Adopted | Requested |
| 23-173 | | | • | • |
| 402 Salaries, Precinct Employees | \$369,838 | \$355,298 | \$373,130 | \$386,014 |
| 403 Salary - Secretary 1/2 paid to Pct 2 - Transfer | 24,200 | 23,713 | 24,826 | 24,914 |
| 405 Salary - Part-Time | 14,311 | 13,491 | 14,000 | 14,000 |
| 409 Overtime/Comp Time Payout | 7,526 | 3,367 | 5,000 | 5,000 |
| 410 Social Security Taxes | 29,963 | 28,470 | 29,998 | 30,984 |
| 411 Group Health Insurance | 83,308 | 91,472 | 102,159 | 80,631 |
| 412 County Retirement | 30,961 | 29,154 | 30,625 | 31,632 |
| 413 Worker's Compensation | 8,794 | 8,747 | 9,097 | 9,923 |
| 414 Unemployment Contribution | 954 | 592 | 431 | 446 |
| PAYROLL SUB-TOTAL | \$569,855 | \$554,304 | \$589,266 | \$583,544 |
| 501 Office Supplies | \$542 | \$92 | \$0 | \$0 |
| 502 Cleaning Supplies | 648 | 1,198 | 1,000 | 1,000 |
| 503 Vehicle Fuel and Lubricants | 56,349 | 66,439 | 90,000 | 100,000 |
| 504 Batteries, Tires and Tubes | 12,320 | 22,015 | 15,000 | 15,000 |
| 505 Repair and Maintenance Materials | 59,771 | 70,700 | 50,000 | 50,000 |
| 507 ROW Maintenance, Supplies & Fencing | 9,103 | 953 | 7,500 | 7,500 |
| 508 Safety and First Aid Supplies | 267 | 295 | 500 | 500 |
| 509 Miscellaneous Supplies | 154 | 0 | 500 | 500 |
| 510 Hand Tools | 559 | 753 | 1,500 | 1,500 |
| 513 Uniforms | 3,297 | 4,508 | 5,280 | 6,000 |
| 601 Contract Services | 0 | 4,329 | 12,000 | 12,000 |
| 611 Insurance & Bond Premiums | 6,716 | 7,191 | 7,500 | 8,600 |
| 650 Telephone | | | | 1,500 |
| 651 Utilities | 3,954 | 4,655 | 4,500 | 4,000 |
| 661 Repair and Maintenance of Equipment | 9,105 | 24,076 | 20,000 | 25,000 |
| 690 Miscellaneous Services and Charges | 144 | 36 | 3,000 | 3,000 |
| 706 Motor Vehicles | 27,345 | 0 | 40,000 | 40,000 |
| 707 Warehouse Fixtures and Equipment | 11,206 | 0 | 24,000 | 24,000 |
| 709 Other Equipment | 0 | 0 | 40,000 | 40,000 |
| 710 Radio and Vehicle Equipment | 0 | 0 | 3,500 | 3,500 |
| 712 Road Equipment | 63,318 | 154,449 | 250,000 | 250,000 |
| 713 Roads and Bridges | 4,395,991 | 4,580,512 | 6,000,000 | 6,000,000 |
| OTHER SUB-TOTAL | \$4,660,789 | \$4,942,201 | \$6,575,780 | \$6,593,600 |
| TOTAL ROAD AND BRIDGE FUND - PCT. #3 | \$5,230,644 | \$5,496,505 | \$7,165,046 | \$7,177,144 |

DeWitt County, Texas Budgeted Revenues for the 2019 Fiscal Year Road and Bridge Fund - Precinct #4



Richard Randle Commissioner Precinct 4

| | 2016 | 2017 | 2018 | 2019 |
|--|-------------|-------------|-------------|-------------|
| Line Item and Description | Actual | Actual | Adopted | Requested |
| 24-100 | | | | |
| 321 Auto Registration | \$72,241 | \$75,371 | \$60,000 | \$60,000 |
| 322 Gross Axle Weight Fees | 10,270 | 10,240 | 9,000 | 9,000 |
| 333 Lateral Road Funds | 1,713 | 2,260 | 2,000 | 2,000 |
| 350 HB2521 Right of Way Royalty | 0 | 0 | 250,000 | 250,000 |
| 360 Public Assistance Grant 4223 PW207 | 33,861 | 0 | 0 | 0 |
| 600 Interest Earnings | 17,311 | 20,843 | 11,000 | 11,000 |
| 610 Sale of Assets | 10,200 | 0 | 0 | 0 |
| 615 Oil and Gas Royalties | 0 | 24 | 0 | 0 |
| 620 Pipeline Crossing Fees | 0 | 0 | 0 | 0 |
| 660 Miscellaneous Income | 4,646 | 1,520 | 1,000 | 1,000 |
| 910 Road and Bridge General - Transfer | 857,197 | 1,178,364 | 573,764 | 1,495,802 |
| 920 Special Road and Bridge - Transfer | 472,610 | 649,080 | 339,754 | 258,336 |
| 930 County Road Repair and Flood - Transfer | 438,641 | 962,615 | 477,124 | 487,148 |
| TOTAL REVENUES AND TRANSFERS ROAD AND BRIDGE FUND - PCT. #4 | \$1,918,690 | \$2,900,317 | \$1,723,642 | \$2,574,286 |

DeWitt County, Texas Budgeted Appropriations for the 2019 Fiscal Year Road and Bridge Fund - Precinct #4

| | 2016 | 2017 | 2018 | 2019 |
|---|-------------|-------------|-------------|-------------|
| Line Item and Description | Actual | Actual | Adopted | Requested |
| 24-174 | | | | |
| 402 Salaries, Precinct Employees | \$320,330 | \$307,576 | \$327,973 | \$337,912 |
| 405 Salary - Part-Time | 27,503 | 27,277 | 27,674 | 28,505 |
| 409 Overtime/Comp Time Payout | 3,131 | 3,090 | 7,500 | 7,500 |
| 410 Social Security Taxes | 26,849 | 25,853 | 27,781 | 28,605 |
| 411 Group Health Insurance | 72,265 | 78,673 | 90,808 | 71,672 |
| 412 County Retirement | 27,744 | 26,472 | 28,362 | 29,203 |
| 413 Worker's Compensation | 8,083 | 8,060 | 8,425 | 9,161 |
| 414 Unemployment Contribution | 854 | 536 | 399 | 411 |
| PAYROLL SUB-TOTAL | \$486,759 | \$477,537 | \$518,922 | \$512,969 |
| 501 Office Supplies | \$227 | \$119 | \$300 | \$100 |
| 502 Cleaning Supplies | 562 | 874 | 450 | 500 |
| 503 Vehicle Fuel and Lubricants | 33,355 | 42,484 | 50,000 | 50,000 |
| 504 Batteries, Tires and Tubes | 11,198 | 5,680 | 10,000 | 10,000 |
| 505 Repair and Maintenance Materials | 20,460 | 20,467 | 20,000 | 20,000 |
| 507 ROW Maintenance, Supplies & Fencing | 5,633 | 5,126 | 4,500 | 6,000 |
| 508 Safety and First Aid Supplies | 1,238 | 733 | 500 | 500 |
| 509 Miscellaneous Supplies | 98 | 286 | 200 | 500 |
| 510 Hand Tools | 1,593 | 3,482 | 2,500 | 2,500 |
| 513 Uniforms | 3,752 | 5,467 | 4,000 | 7,300 |
| 601 Contract Services | 0 | 0 | 5,000 | 5,000 |
| 611 Insurance & Bond Premiums | 5,736 | 5,577 | 6,500 | 6,500 |
| 650 Telephone | | | | 500 |
| 651 Utilities | 3,732 | 4,435 | 4,500 | 4,000 |
| 661 Repair and Maintenance of Equipment | 15,550 | 10,504 | 20,000 | 20,000 |
| 690 Miscellaneous Services and Charges | 75 | 0 | 500 | 100 |
| 706 Motor Vehicles | 36,500 | 0 | 40,000 | 0 |
| 707 Warehouse Fixtures and Equipment | 5,829 | 450 | 5,000 | 5,000 |
| 709 Other Equipment | 5,062 | 550 | 3,500 | 0 |
| 710 Radio and Vehicle Equipment | 0 | 100 | 3,500 | 3,500 |
| 712 Road Equipment | 127,915 | 89,377 | 100,000 | 0 |
| 713 Roads and Bridges | 1,080,415 | 2,046,639 | 2,000,000 | 1,900,000 |
| OTHER SUB-TOTAL | \$1,358,930 | \$2,242,350 | \$2,280,950 | \$2,042,000 |
| TOTAL ROAD AND BRIDGE FUND - PCT #4 | \$1,845,689 | \$2,719,887 | \$2,799,872 | \$2,554,969 |

DeWitt County, Texas Budgeted Revenues and Appropriations for the 2019 Fiscal Year County Transportation Infrastructure Fund Grant

| | 2016 | 2017 | 2018 | 2019 |
|---|-------------------------|-------------------------|--------------------------|----------------------------|
| Line Item and Description | Actual | Actual | Adopted | Requested |
| 25-100 | | | | |
| 330 County TIF Grant | \$226,498 | \$0 | \$0 | \$0 |
| 650 Donations | 0 | 0 | 0 | 0 |
| 905 County Road Repair and Flood - Transfer | 0 | 0 | 0 | 0 |
| | | 0 | | |
| TOTAL REVENUES AND TRANSFERS | \$226,498 | \$0 | \$0 | \$0 |
| | | | | |
| | | | | |
| | 2016 | 2017 | 2018 | 2019 |
| Line Item and Description | 2016 Actual | 2017 Actual | 2018 Adopted | 2019 Requested |
| Line Item and Description 25-125 | | | | |
| | | | | |
| 25-125 | Actual | Actual | Adopted | Requested |
| 25-125 711 Project 2014-001 Cheapside Road | Actual \$0 | Actual \$0 | Adopted \$0 | Requested \$0 |
| 25-125 711 Project 2014-001 Cheapside Road 712 Project 2014-002 Martinez Road | Actual \$0 0 | Actual \$0 0 | Adopted \$0 0 | Requested \$0 0 |
| 25-125 711 Project 2014-001 Cheapside Road 712 Project 2014-002 Martinez Road 713 Project 2014-003 Garfield Road | Actual \$0 0 0 | Actual \$0 0 0 | Adopted \$0 0 0 | Requested \$0 0 0 |

DeWitt County, Texas Budgeted Revenues and Appropriations for the 2019 Fiscal Year Special Road and Bridge Maintenance Fund

| | 2016 | 2017 | 2018 | 2019 |
|--|------------------|-----------------|-------------|-------------|
| Line Item and Description | Actual | Actual | Adopted | Requested |
| 26-100 | | | | |
| 120 Delinquent Ad Valorem Taxes | \$24,826 | \$19,375 | \$15,000 | \$15,000 |
| 130 Ad Valorem Taxes | 2,398,463 | 1,942,490 | 1,380,129 | 1,143,260 |
| 600 Interest Earnings | 11,625 | 9,389 | 4,500 | 5,000 |
| 660 Miscellaneous Income | 463 | 0 | 0 | 0 |
| | | | | |
| TOTAL REVENUES | \$2,435,377 | \$1,971,254 | \$1,399,629 | \$1,163,260 |
| SPECIAL ROAD AND BRIDGE FUND | | | | |
| | | | | |
| | | | | |
| 26-170 | | | | |
| 901 Road and Bridge, Precinct #1 | 398,608 | 547,445 | 286,555 | 217,886 |
| 902 Road and Bridge, Precinct #2 | 497,496 | 683,257 | 357,644 | 271,939 |
| 903 Road and Bridge, Precinct #3 | 814,243 | 1,118,276 | 585,350 | 445,079 |
| 904 Road and Bridge, Precinct #4 | 472,610 | 649,080 | 339,754 | 258,336 |
| 927 Contingent and Uncommitted | \$0 | | \$40,000 | \$40,000 |
| | | | | |
| TOTAL APPROPRIATIONS | | | | |
| TOTAL SPECIAL ROAD AND BRIDGE FUND | \$2,182,957 | \$2,998,058 | \$1,609,303 | \$1,233,240 |
| | | | | |
| FY 2016: Pct #1 - 18.26%; Pct #2 - 22.79%; Pct | #3 - 37.30%; Pct | #4 - 21.65% (mi | ileage) | |
| FY 2017: Pct #1 - 18.26%; Pct #2 - 22.79%; Pct | #3 - 37.30%; Pct | #4 - 21.65% (mi | ileage) | |

FY 2018: Pct #1 - 18.26%; Pct #2 - 22.79%; Pct #3 - 37.30%; Pct #4 - 21.65% (mileage)

FY 2019: Pct #1 - 18.26%; Pct #2 - 22.79%; Pct #3 - 37.30%; Pct #4 - 21.65% (mileage)

DeWitt County, Texas Budgeted Revenues and Appropriations for the 2019 Fiscal Year County Road Repair and Flood Fund

| | 2016 | 2017 | 2018 | 2019 |
|--|--------------------|----------------|--------------|-------------|
| Line Item and Description | Actual | Actual | Adopted | Requested |
| 27-100 | | | | |
| 120 Delinquent Ad Valorem Taxes | \$80,960 | \$66,968 | \$50,000 | \$50,000 |
| 130 Ad Valorem Taxes | 7,639,429 | 5,651,673 | 4,497,427 | 5,126,484 |
| 600 Interest Earnings | 49,040 | 34,313 | 15,000 | 15,000 |
| | | | | |
| TOTAL REVENUES | \$7,769,429 | \$5,752,954 | \$4,562,427 | \$5,191,484 |
| COUNTY ROAD AND FLOOD FUND | | | | |
| | | | | |
| | | | | |
| 27-170 | | | | |
| 901 Road and Bridge, Precinct #1 | \$2,901,925 | \$5,153,090 | \$1,974,798 | \$2,112,774 |
| 902 Road and Bridge, Precinct #2 | 702,413 | 1,032,279 | 507,134 | 569,899 |
| 903 Road and Bridge, Precinct #3 | 2,628,268 | 3,947,443 | 1,800,623 | 2,167,792 |
| 904 Road and Bridge, Precinct #4 | 438,641 | 962,615 | 477,124 | 487,148 |
| | | | | |
| TOTAL APPROPRIATIONS | | | | |
| TOTAL COUNTY ROAD AND FLOOD FUND | \$6,671,247 | \$11,095,427 | \$4,759,679 | \$5,337,613 |
| | | | | |
| FY 2016: Pct #1 - 43.50%; Pct#2 - 10.53%; Pc | ct #3 - 39.40%; Po | ct #4 - 6.58% | (Valuations) | |
| FY 2017: Pct #1 - 46.44%; Pct#2 - 9.30%; Pct | #3 - 35.58%; Pct | #4 - 8.68% | (Valuations) | |
| FY 2018: Pct #1 - 41.49%; Pct#2 - 10.66%; Pc | ot #3 - 37.83%; Po | ct #4 - 10.02% | (Valuations) | |
| FY 2019: Pct #1 - 39.58%; Pct#2 - 10.68%; Pc | et #3 - 40.61%; Po | ct #4 - 9.13% | (Valuations) | |
| | | | | |

DeWitt County, Texas Budgeted Revenues and Appropriations for the 2019 Fiscal Year Justice Court Security Fund

| | 2016 | 2017 | 2018 | 2019 |
|--|---------|---------|---------|-----------|
| Line Item and Description | Actual | Actual | Adopted | Requested |
| 28-100 | | | | |
| 411 JP #1 Security Fee | \$1,045 | \$934 | \$800 | \$700 |
| 412 JP #2 Security Fee | 693 | 619 | 600 | 500 |
| 600 Interest Earnings | 176 | 215 | 100 | 200 |
| | | | | |
| TOTAL REVENUES | \$1,914 | \$1,768 | \$1,500 | \$1,400 |
| JUSTICE COURT SECURITY FUND | | | | |
| | | | | |
| | | | | |
| 28-128 | | | | |
| 505 Repair and Maintenance Materials | \$0 | \$0 | \$0 | \$0 |
| 690 Miscellaneous Services and Charges | 0 | 0 | 0 | 0 |
| 707 Furniture and Equipment | 2,074 | 0 | 4,000 | 6,000 |
| 927 Contingent and Uncommitted | 0 | 0 | 0 | 0 |
| | | | | |
| TOTAL APPROPRIATIONS | | | | |
| TOTAL JUSTICE COURT SECURITY FUND | \$2,074 | \$0 | \$4,000 | \$6,000 |

DeWitt County, Texas Budgeted Revenues and Appropriations for the 2019 Fiscal Year Courthouse Project

| | 2016 | 2017 | 2018 | 2019 |
|---|---------|----------|-----------|-----------|
| Line Item and Description | Actual | Actual | Adopted | Requested |
| 29-100 | | | | |
| 600 Interest Earnings | \$1,818 | \$1,773 | \$500 | \$500 |
| 603 Contributions and Donations | 0 | 0 | 0 | 0 |
| 660 Miscellaneous Income | 0 | 0 | 0 | 0 |
| 950 DeWitt County General Fund Contribution | 0 | 0 | 0 | 0 |
| | | | | |
| TOTAL REVENUES | \$1,818 | \$1,773 | \$500 | \$500 |
| COURTHOUSE PROJECT | | | | |
| | | | | |
| 29-129 | | | | |
| 601 Contract Services | \$0 | \$50,300 | \$0 | \$0 |
| 657 Repair and Maintenance of Building | 0 | 0 | 0 | 0 |
| 690 Miscellaneous Services and Charges | 0 | 0 | 0 | 0 |
| 707 Furniture and Equipment | 0 | 0 | 0 | 0 |
| 716 Courthouse Renovations | 0 | 0 | 0 | 0 |
| 927 Contingent and Uncommitted | 0 | 0 | 140,000 | 48,000 |
| | | | | |
| TOTAL APPROPRIATIONS | | | | |
| TOTAL COURTHOUSE PROJECT | \$0 | \$50,300 | \$140,000 | \$48,000 |
| | | | | |

DeWitt County, Texas Budgeted Revenues and Appropriations for the 2019 Fiscal Year Debt Service Fund

| | 2016 | 2017 | 2018 | 2019 |
|---------------------------------|-------------|--------|---------|-----------|
| Line Item and Description | Actual | Actual | Adopted | Requested |
| 31-100 | | | | |
| 120 Delinquent Ad Valorem Taxes | \$18,277 | \$0 | \$0 | \$0 |
| 130 Ad Valorem Taxes | 1,308,807 | 0 | 0 | 0 |
| 600 Interest Earnings | 13,657 | 0 | 0 | 0 |
| 650 Refunds, Expenses | 0 | 0 | 0 | 0 |
| 924 General Fund Transfer | 6,200,000 | 0 | 0 | 0 |
| | | | | |
| TOTAL REVENUES | | | | |
| DEBT SERVICE FUND | \$7,540,741 | \$0 | \$0 | \$0 |

As per Local Government Code 111.004 the outstanding bonded indebtedness as of September 30, 2016 is zero for General Obligation Refund Bonds, Series 2010 and Certificates of Obligation, Series 2006 The debt was paid in full by February 2016

31-131

| 301 General Obligation Refunding Bonds | \$28,047 | \$0 | \$0 | \$0 |
|--|-------------|-----|-------------|-----|
| Series 2010 - Interest Payment | | | | |
| 302 General Obligation Refunding Bonds | 205,000 | 0 | 0 | 0 |
| Series 2010 - Principal Payment | | | | |
| 307 C.O. Series 2006 - Interest Payment | 158,264 | 0 | 0 | 0 |
| 308 C.O. Series 2006 - Principal Payment | 510,000 | 0 | 0 | 0 |
| 309 C.O. Series 2006 - Payee Registrar | 300 | 0 | 0 | 0 |
| 310 G.O. Refunding Bonds 2010 Payoff | 1,726,250 | 0 | 0 | 0 |
| 311 C.O. Series 2006 Payoff | 6,570,000 | 0 | 0 | 0 |
| 693 Pay Off Fees & Expenses | 11,250 | 0 | 0 | 0 |
| | | | | |
| TOTAL APPROPRIATIONS | | | | |
| TOTAL DEBT SERVICE FUND | \$9,209,111 | \$0 | \$ 0 | \$0 |
| | | | | |

DeWitt County, Texas Budgeted Revenues and Appropriations for the 2019 Fiscal Year Law Library Fund

| | 2016 | 2017 | 2018 | 2019 |
|------------------------------------|----------|----------|----------|-----------|
| Line Item and Description | Actual | Actual | Adopted | Requested |
| 35-100 | | | | |
| 403 County Clerk | \$5,985 | \$5,110 | \$5,000 | \$6,000 |
| 406 District Clerk | 6,704 | 8,219 | 5,000 | 5,500 |
| 600 Interest Earnings | 491 | 548 | 300 | 500 |
| 690 Miscellaneous, Refunds | 0 | 0 | 0 | 0 |
| | | | | |
| TOTAL REVENUES | \$13,180 | \$13,877 | \$10,300 | \$12,000 |
| LAW LIBRARY FUND | | | | |
| | | | | |
| 35-135 | | | | |
| 651 Utilities | \$0 | \$0 | \$0 | \$0 |
| 705 Law Books/Online Subscriptions | 15,029 | 15,410 | 16,000 | 16,000 |
| 707 Furniture and Equipment | 0 | 0 | 0 | 0 |
| 927 Contingent and Uncommitted | 0 | 0 | 0 | 0 |
| | | | | |
| TOTAL APPROPRIATIONS | | | | |
| TOTAL LAW LIBRARY FUND | \$15,029 | 15,410 | \$16,000 | \$16,000 |

DeWitt County, Texas Budgeted Revenues and Appropriations for the 2019 Fiscal Year Records Management Fund

| | 2016 | 2017 | 2018 | 2019 |
|--|---------|---------|----------|-----------|
| Line Item and Description | Actual | Actual | Adopted | Requested |
| 36-100 | | | | |
| 403 County Clerk Collections | \$2,711 | \$2,309 | \$2,500 | \$2,500 |
| 406 District Clerk Collections | 3,138 | 3,176 | 2,800 | 2,500 |
| 600 Interest Earnings | 162 | 253 | 100 | 250 |
| | | | | |
| TOTAL REVENUES | \$6,011 | \$5,738 | \$5,400 | \$5,250 |
| RECORDS MANAGEMENT FUND | | | | |
| | | | | |
| | | | | |
| 36-136 | | | | |
| 501 Office Supplies | \$0 | \$0 | \$0 | \$0 |
| 661 Repair & Maintenance of Equipment | 0 | 0 | 0 | 0 |
| 690 Miscellaneous Services and Charges | 0 | 0 | 20,000 | 15,000 |
| 707 Furniture and Equipment | 0 | 0 | 0 | 0 |
| 927 Contingent and Uncommitted | 0 | 0 | 0 | 0 |
| | | | | |
| TOTAL APPROPRIATIONS | | | | |
| TOTAL RECORDS MANAGEMENT FUND | \$0 | \$0 | \$20,000 | \$15,000 |

DeWitt County, Texas Budgeted Revenues and Appropriations for the 2019 Fiscal Year County Clerk Records Management Fund

| | 2016 | 2017 | 2018 | 2019 |
|--|----------|----------|----------|-----------|
| Line Item and Description | Actual | Actual | Adopted | Requested |
| 37-100 | | | | |
| 403 County Clerk Records | \$42,590 | \$40,600 | \$38,000 | \$38,000 |
| 404 Vital Statistic Fees | 1,251 | 1,105 | 1,000 | 1,000 |
| 407 Court Records Preservation Fee | 1,790 | 1,580 | 1,500 | 1,500 |
| 600 Interest Earnings | 645 | 798 | 500 | 1,000 |
| 5 | | | | |
| TOTAL REVENUES | \$46,276 | \$44,083 | \$41,000 | \$41,500 |
| COUNTY CLERK RECORDS MANAGEMENT FUND | | | | |
| | | | | |
| | | | | |
| 37-137 | | | | |
| 405 Salary - Part-Time | \$18,348 | \$18,283 | \$23,119 | \$23,813 |
| 410 Social Security Taxes | 1,404 | 1,399 | 1,769 | 1,822 |
| 412 County Retirement | 1,450 | 1,432 | 1,806 | 1,860 |
| 413 Worker's Compensation | 61 | 54 | 58 | 67 |
| 414 Unemployment Contribution | 45 | 29 | 25 | 26 |
| PAYROLL SUB-TOTAL | \$21,308 | \$21,197 | \$26,777 | \$27,588 |
| 501 Office Supplies | \$4,666 | \$5,096 | \$7,500 | \$4,500 |
| 514 Vital Statistic Supplies | 3,483 | 788 | 2,000 | 2,400 |
| 601 Contract Services | 840 | 840 | 840 | 840 |
| 607 Data Processing Services | 4,600 | 4,600 | 13,250 | 0 |
| 667 Restoration Work | 40,811 | 12,592 | 20,000 | 20,000 |
| 690 Miscellaneous Services and Charges | 0 | 0 | 700 | 700 |
| 707 Furniture and Equipment | 0 | 1,790 | 2,000 | 2,500 |
| 927 Contingent and Uncommitted | 0 | 0 | 8,000 | 8,000 |
| OTHER SUB-TOTAL | \$54,400 | \$25,706 | \$54,290 | \$38,940 |
| TOTAL APPROPRIATIONS | \$75,708 | \$46,903 | \$81,067 | \$66,528 |
| COUNTY CLERK RECORDS MANAGEMENT FUND | | | | |

DeWitt County, Texas Budgeted Revenues and Appropriations for the 2019 Fiscal Year Courthouse Security Fund

| | 2016 | 2017 | 2018 | 2019 |
|---|----------|----------|----------|-----------|
| Line Item and Description | Actual | Actual | Adopted | Requested |
| 38-100 | | | | |
| 403 County Clerk Collections | \$5,415 | \$5,071 | \$4,500 | \$4,500 |
| 406 District Clerk Collections | 1,711 | 1,868 | 1,800 | 1,500 |
| 410 Security Fee | 5,324 | 4,729 | 4,000 | 3,000 |
| 600 Interest Earnings | 579 | 184 | 400 | 50 |
| 660 Miscellaneous Income - FY 2017 TAC Grant | 0 | 21,794 | 0 | 0 |
| TOTAL REVENUES | \$13,029 | \$33,646 | \$10,700 | \$9,050 |
| COURTHOUSE SECURITY FUND | | | | |
| | | | | |
| 38-138 | | | | |
| 401 Salary - Bailiffs | \$0 | \$1,225 | \$4,000 | \$0 |
| 410 Social Security Taxes | 0 | 94 | 306 | 0 |
| 412 County Retirement | 0 | 96 | 312 | 0 |
| 413 Worker's Compensation | 27 | 24 | 57 | 0 |
| 414 Unemployment Contribution | 0 | 1 | 7 | 0 |
| PAYROLL SUB-TOTAL | \$27 | \$1,440 | \$4,682 | \$0 |
| 509 Miscellaneous Supplies | \$0 | \$0 | \$0 | \$0 |
| 612 Conferences, Dues and Travel | 0 | 0 | 0 | 0 |
| 690 Miscellaneous Services and Charges | 1,905 | 0 | 0 | 2,000 |
| 707 Furniture and Equipment FY 2017 Cameras & Locks | 0 | 94,945 | 0 | 0 |
| 927 Contingent and Uncommitted | 0 | 0 | 0 | 0 |
| OTHER SUB-TOTAL | \$1,905 | \$94,945 | \$0 | \$2,000 |
| TOTAL APPROPRIATIONS | | | | |
| TOTAL COURTHOUSE SECURITY FUND | \$1,932 | \$96,385 | \$4,682 | \$2,000 |

DeWitt County, Texas Budgeted Revenues and Appropriations for the 2019 Fiscal Year Justice Court Technology Fund

| | 2016 | 2017 | 2018 | 2019 |
|---------------------------------------|---------|---------|---------|-----------|
| Line Item and Description | Actual | Actual | Adopted | Requested |
| 39-100 | | | | |
| 411 Justice of the Peace, Precinct #1 | \$4,288 | \$3,818 | \$3,000 | \$2,500 |
| 412 Justice of the Peace, Precinct #2 | 2,803 | 2,476 | 2,500 | 1,500 |
| 600 Interest Earnings | 46 | 46 | 40 | 25 |
| | | | | |
| TOTAL REVENUES | \$7,137 | \$6,340 | \$5,540 | \$4,025 |
| JUSTICE COURT TECHNOLOGY FUND | | | | |
| | | | | |
| | | | | |
| 39-139 | | | | |
| 607 Data Processing Services | \$7,500 | \$7,500 | \$7,500 | \$0 |
| 690 Miscellaneous Services & Charges | 0 | 0 | 0 | 0 |
| 707 JP, Pct. #1 Furniture & Equipment | 0 | 0 | 0 | 0 |
| 708 JP, Pct. #2 Furniture & Equipment | 0 | 0 | 0 | 0 |
| 927 Contingent and Uncommitted | 0 | 0 | 0 | 0 |
| | | | | |
| TOTAL APPROPRIATIONS | | | | |
| TOTAL JUSTICE COURT TECHNOLOGY FUND | \$7,500 | \$7,500 | \$7,500 | \$0 |



This page is left blank intentionally

DeWitt County, Texas Budgeted Appropriations for the 2019 Fiscal Year Health Department Fund

| | 2016 | 2017 | 2018 | 2019 |
|---|-----------|-----------|-----------|-----------|
| Line Item and Description | Actual | Actual | Adopted | Requested |
| 40-100 | | | | |
| 301 State Comptroller - RLSS Grant | \$37,869 | \$29,938 | \$37,869 | \$37,869 |
| 306 Interlocal Contributions | 103,901 | 121,375 | 118,530 | 110,761 |
| 400 Shot Records | 335 | 280 | 200 | 100 |
| 401 NHIC - Immunizations (Medicaid) | 2,883 | 2,340 | 2,200 | 1,200 |
| 402 Immunization Fees | 4,946 | 3,241 | 2,000 | 2,000 |
| 406 Food Establishment Permits | 140 | 220 | 100 | 100 |
| 410 Non-Medicare - Flu and Pneumonia | 6,450 | 5,952 | 6,000 | 6,000 |
| 411 Hepatitis | 2,480 | 1,520 | 1,500 | 500 |
| 412 Adult Health Fees | 1,360 | 1,896 | 1,600 | 1,200 |
| 600 Interest Earnings | 849 | 1,374 | 800 | 1,200 |
| 610 Sale of Assets | 0 | 0 | 0 | 0 |
| 660 Miscellaneous Income | 2,803 | 554 | 0 | 0 |
| 950 DeWitt County Contribution | 103,901 | 121,375 | 118,530 | 110,761 |
| TOTAL REVENUES AND TRANSFER HEALTH DEPARTMENT FUND | \$267,917 | \$290,065 | \$289,329 | \$271,691 |

Percentages: DeWitt County-50% City of Cuero-25% City of Yoakum-17% City of Yorktown-8%

DeWitt County, Texas Budgeted Appropriations for the 2019 Fiscal Year Health Department Fund

| | 2016 | 2017 | 2018 | 2019 |
|--|-----------|-----------|-----------|-----------|
| Line Item and Description | Actual | Actual | Adopted | Requested |
| 40-140 | | | | |
| 403 Salary - Clerk | \$33,281 | \$31,912 | \$33,420 | \$35,277 |
| 404 Salary - Nurse Manager, RLSS Grant | 37,869 | 34,615 | 37,869 | 37,869 |
| 405 Salary - Nurse Manager, Local Funds | 9,885 | 5,192 | 8,482 | 9,874 |
| 406 Salary - LVN | 38,205 | 34,721 | 39,567 | 41,967 |
| 410 Social Security Taxes | 9,122 | 8,143 | 9,129 | 9,562 |
| 411 Group Health Insurance | 26,007 | 27,385 | 34,053 | 26,877 |
| 412 County Retirement | 9,425 | 8,331 | 9,320 | 9,761 |
| 413 Worker's Compensation | 105 | 176 | 238 | 323 |
| 414 Unemployment Contribution | 292 | 164 | 131 | 138 |
| PAYROLL SUB-TOTAL | \$164,191 | \$150,639 | \$172,209 | \$171,648 |
| 501 Office Supplies | \$1,334 | \$785 | \$2,000 | \$2,300 |
| 502 Cleaning Supplies | 26 | 28 | 250 | 250 |
| 509 Miscellaneous Supplies | 0 | 436 | 0 | 0 |
| 513 Uniforms | 790 | 807 | 800 | 800 |
| 525 Medical Supplies | 3,106 | 2,807 | 4,500 | 4,500 |
| 526 Flu and Pneumonia Vaccine | 14,009 | 4,674 | 14,000 | 11,500 |
| 527 Hepatitis Vaccine | 3,892 | 2,888 | 5,000 | 5,000 |
| 603 Lab, X-Ray & Clinic Fees | 0 | 147 | 600 | 0 |
| 611 Insurance and Bond Premiums | 3,970 | 3,999 | 4,200 | 4,200 |
| 612 Conferences, Dues and Travel | 3,287 | 3,548 | 4,500 | 7,000 |
| 636 Legal Notices & Publications | 0 | 511 | 800 | 800 |
| 646 VCPHD OSSF/Food Interlocal | 65,250 | 65,250 | 65,250 | 65,250 |
| 647 VCPHD Director Payroll Contribribution | 15,000 | 15,000 | 15,000 | 15,000 |
| 650 Telephone | 8,738 | 8,690 | 10,000 | 2,500 |
| 651 Utilities | | | | 7,500 |
| 661 Repair and Maintenance of Equipment | 2,203 | 1,620 | 3,000 | 3,000 |
| 690 Miscellaneous Services and Charges | 1,340 | 396 | 1,500 | 1,800 |
| 707 Furniture and Equipment | 333 | 313 | 1,000 | 1,000 |
| OTHER SUB-TOTAL | \$123,278 | \$111,899 | \$132,400 | \$132,400 |
| TOTAL APPROPRIATIONS TOTAL HEALTH DEPARTMENT FUND | \$287,469 | \$262,538 | \$304,609 | \$304,048 |

DeWitt County, Texas Budgeted Revenues and Appropriations for the 2019 Fiscal Year Certificate of Obligation, Series 2006 Construction Fund

| | 2016 | 2017 | 2018 | 2019 |
|-------------------------------------|---------|---------|-----------|-----------|
| Line Item and Description | Actual | Actual | Adopted | Requested |
| 44-100 | | | | |
| 600 Interest Earnings | \$6,899 | \$8,635 | \$2,500 | \$4,000 |
| TOTAL REVENUES | | | | |
| CO'S SERIES 2006 CONSTRUCTION FUND | \$6,899 | \$8,635 | \$2,500 | \$4,000 |
| | | | | |
| 44-140 | | | | |
| 602 Professional Services | \$2,705 | \$490 | \$0 | \$0 |
| 717 Jail Construction & Renovations | 0 | 0 | 0 | 0 |
| 927 Contingent and Uncommitted | 3,221 | 0 | 886,000 | 700,000 |
| | | | | |
| TOTAL APPROPRIATIONS | | | | |
| C.O. SERIES 2006 CONSTRUCTION FUND | \$5,926 | \$490 | \$886,000 | \$700,000 |

DeWitt County, Texas Budgeted Revenues and Appropriations for the 2019 Fiscal Year County Clerk Records Archive Fund

| | 2016 | 2017 | 2018 | 2019 |
|--------------------------------------|----------|----------|----------|-----------|
| Line Item and Description | Actual | Actual | Adopted | Requested |
| 45-100 | | | | |
| 403 County Clerk Records Archive Fee | \$41,870 | \$40,320 | \$35,000 | \$35,000 |
| 600 Interest Earnings | 193 | 570 | 150 | 400 |
| | | | | |
| TOTAL REVENUES | | | | |
| COUNTY CLERK RECORDS ARCHIVE FUND | \$42,063 | \$40,890 | \$35,150 | \$35,400 |
| | | | | |
| | | | | |
| 45-145 | | | | |
| 668 Records Archive Services | \$0 | \$28,229 | \$30,000 | \$30,000 |
| | | | | |
| TOTAL APPROPRIATIONS | | | | |
| COUNTY CLERK RECORDS ARCHIVE FUND | \$0 | \$28,229 | \$30,000 | \$30,000 |

DeWitt County, Texas Budgeted Revenues and Appropriations for the 2019 Fiscal Year District Court Technolgy/Archive Fee Fund

| | 2016 | 2017 | 2018 | 2019 |
|--|---------|---------|---------|-----------|
| Line Item and Description | Actual | Actual | Adopted | Requested |
| 46-100 | | | | |
| 406 District Court Tech Fund/Archive Fee | \$2,499 | \$3,113 | \$2,500 | \$2,500 |
| 600 Interest Earnings | 11 | 44 | 10 | 65 |
| | | | | |
| TOTAL REVENUES | | | | |
| DISTRICT COURT TECH FUND/ARCHIVE FEE | \$2,510 | \$3,157 | \$2,510 | \$2,565 |
| | | | | |
| | | | | |
| 46-146 | | | | |
| 668 Records Archive Services | \$0 | \$0 | \$0 | \$3,000 |
| | | | | |
| TOTAL APPROPRIATIONS | | | | |
| DISTRICT COURT TECHNOLOGY FUND | \$0 | \$0 | \$0 | \$3,000 |

DeWitt County, Texas Budgeted Revenues and Appropriations for the 2019 Fiscal Year District Clerk Records Management Fund

| | 2016 | 2017 | 2018 | 2019 |
|--|---------|---------|----------|-----------|
| Line Item and Description | Actual | Actual | Adopted | Requested |
| 47-100 | | | | |
| 406 District Clerk Collections | \$1,747 | \$1,879 | \$1,500 | \$1,500 |
| 407 Court Records Preservation Fee | 2,545 | 3,040 | 2,000 | 2,000 |
| 600 Interest Earnings | 123 | 151 | 50 | 150 |
| | | | | |
| TOTAL REVENUES | \$4,415 | \$5,070 | \$3,550 | \$3,650 |
| DISTRICT CLERK RECORDS MANAGEMENT FUND | | | | |
| | | | | |
| 47-147 | | | | |
| 403 Relief Help | \$0 | \$0 | \$0 | \$0 |
| 410 Social Security | 0 | 0 | 0 | 0 |
| 412 Retirement | 0 | 0 | 0 | 0 |
| 413 Worker's Compensation | 0 | 0 | 0 | 0 |
| 414 Unemployment Contribution | 0 | 0 | 0 | 0 |
| 501 Office Supplies | 0 | 0 | 0 | 0 |
| 690 Miscellaneous Services and Charges | 0 | 5,695 | 10,000 | 11,350 |
| 707 Furniture and Equipment | 0 | 0 | 0 | 0 |
| 927 Contingent and Uncommitted | 0 | 0 | 0 | 0 |
| | | | | |
| TOTAL APPROPRIATIONS | | | | |
| DISTRICT CLERK RECORDS MGMT FUND | \$0 | \$5,695 | \$10,000 | \$11,350 |
| | | | | |

DeWitt County, Texas Budgeted Revenues and Appropriations for the 2019 Fiscal Year County and District Court Technology Fund

| | 2016 | 2017 | 2018 | 2019 |
|---|--------|--------|---------|-----------|
| Line Item and Description | Actual | Actual | Adopted | Requested |
| 49-100 | | | | |
| 403 County Clerk Collections | \$329 | \$267 | \$250 | \$250 |
| 406 District Clerk Collections | 269 | 246 | 200 | 200 |
| 600 Interest Earnings | 32 | 44 | 20 | 50 |
| | | | | |
| TOTAL REVENUES | \$630 | \$557 | \$470 | \$500 |
| COUNTY & DISTRICT COURT TECHNOLOGY FUNE |) | | | |
| | | | | |
| | | | | |
| 49-149 | | | | |
| 612 Conferences, Dues & Travel - County Clerk | \$0 | \$0 | \$0 | \$0 |
| 613 Conferences, Dues & Travel - District Clerk | 0 | 0 | 0 | 0 |
| 707 Furniture and Equipment - County Clerk | 0 | 0 | 0 | 0 |
| 708 Furniture and Equipment - District Clerk | 0 | 0 | 0 | 0 |
| | | | | |
| TOTAL APPROPRIATIONS | \$0 | \$0 | \$0 | \$0 |
| COUNTY & DISTRICT COURT TECHNOLOGY FUNE |) | | | |

DeWitt County, Texas

Budgeted Revenues and Appropriations for the 2019 Fiscal Year County Energy Transportation Reinvestment Zone, Zone 1

| | 2016 | 2017 | 2018 | 2019 | |
|--|-------------|-----------|---------|-----------|--|
| Line Item and Description | Actual | Actual | Adopted | Requested | |
| 55-100 | | | | | |
| 130 Ad Valorem Taxes | \$1,118,122 | \$903,229 | \$0 | \$0 | |
| | | | | | |
| TOTAL REVENUES | \$1,118,122 | \$903,229 | \$0 | \$0 | |
| COUNTY ENERGY TRANSPORTATION REINVESTMENT ZONE 1 | | | | | |
| | | | | | |
| | | | | | |
| 55-155 | | | | | |
| 713 Roads and Bridges | \$1,116,573 | \$904,778 | \$0 | \$0 | |
| | | | | | |
| TOTAL APPROPRIATIONS | \$1,116,573 | \$904,778 | \$0 | \$0 | |
| COUNTY ENERGY TRANSPORTATION REINVESTMENT ZONE 1 | | | | | |

DeWitt County, Texas Budgeted Revenues and Appropriations for the 2019 Fiscal Year County Energy Transportation Reinvestment Zone, Zone 2

| | 2016 | 2017 | 2018 | 2019 | |
|--|----------------|-----------|---------|-----------|--|
| Line Item and Description | Actual | Actual | Adopted | Requested | |
| 56-100 | | | | | |
| 130 Ad Valorem Taxes | \$588,258 | \$176,854 | \$0 | \$0 | |
| | | | | | |
| TOTAL REVENUES | \$588,258 | \$176,854 | \$0 | \$0 | |
| COUNTY ENERGY TRANSPORTATION REINV | ESTMENT ZONE 2 | | | | |
| | | | | | |
| | | | | | |
| 56-156 | | | | | |
| 713 Roads and Bridges | \$748,149 | \$186,506 | \$0 | \$0 | |
| | | | | | |
| TOTAL APPROPRIATIONS | \$748,149 | \$186,506 | \$0 | \$0 | |
| COUNTY ENERGY TRANSPORTATION REINVESTMENT ZONE 2 | | | | | |

DeWitt County, Texas Budgeted Revenues and Appropriations for the 2019 Fiscal Year County Energy Transportation Reinvestment Zone, Zone 3

| | 2016 | 2017 | 2018 | 2019 | |
|--|-------------|---------|---------|-----------|--|
| Line Item and Description | Actual | Actual | Adopted | Requested | |
| | | | | | |
| 57-100 | | | | | |
| 130 Ad Valorem Taxes | \$1,518,982 | \$0 | \$0 | \$0 | |
| | | | | | |
| TOTAL REVENUES | \$1,518,982 | \$0 | \$0 | \$0 | |
| COUNTY ENERGY TRANSPORTATION REINVESTMENT ZONE 3 | | | | | |
| | | | | | |
| | | | | | |
| 57-157 | | | | | |
| 713 Roads and Bridges | \$4,028,831 | \$1,453 | \$0 | \$0 | |
| 2 | | | | | |
| TOTAL APPROPRIATIONS | \$4,028,831 | \$1,453 | \$0 | \$0 | |
| COUNTY ENERGY TRANSPORTATION REINVESTMENT ZONE 3 | | | | | |
| | | | | | |

DeWitt County, Texas

Budgeted Revenues and Appropriations for the 2019 Fiscal Year District Attorney Pre-Trial Intervention Program

| | 2016 | 2017 | 2018 | 2019 |
|--|-------------|---------|---------|-----------|
| Line Item and Description | Actual | Actual | Adopted | Requested |
| 65-100 | | | | |
| 350 D.A Pre-Trial Intervention Fee | | 3,000 | 5,000 | \$5,000 |
| | | | | |
| TOTAL REVENUES | \$0 | \$3,000 | \$5,000 | \$5,000 |
| DISTRICT ATTORNEY PRE-TRIAL INTERVENT | ION PROGRAM | | | |
| | | | | |
| | | | | |
| 65-165 | | | | |
| 613 Salary - Refugio County Secretary Contribution | | \$0 | \$2,000 | \$2,000 |
| | | | | |
| TOTAL APPROPRIATIONS | \$0 | \$0 | \$2,000 | \$2,000 |
| DISTRICT ATTORNEY PRE-TRIAL INTERVENT | ION PROGRAM | | | |

DeWitt County, Texas Budgeted Revenues and Appropriations for the 2019 Fiscal Year 24th Judicial District D. A. Fund

| | 2016 | 2017 | 2018 | 2019 |
|---|--------------------------------------|-----------|------------------|------------|
| Line Item and Description | Actual | Actual | Adopted | Requested |
| 82-100 | | | · | |
| 330 State Longevity Reimbursement | \$10,000 | \$3,333 | \$3,750 | \$6,020 |
| 331 D. A. State Supplement | 3,135 | 3,135 | 3,135 | 3,135 |
| 337 D.A. Forfeiture Salary Contribution | | | | 98,279 |
| 352 Goliad County Contribution | 25,614 | 46,755 | 50,941 | 66,300 |
| 354 Refugio County Contribution | 26,230 | 47,880 | 52,167 | 67,895 |
| 600 Interest Earnings | 522 | 1,105 | 400 | 1,000 |
| 690 Miscellaneous Income | 0 | 430 | | 0 |
| 950 DeWitt County Contribution | 66,683 | 121,724 | 132,622 | 175,000 |
| TOTAL REVENUES AND TRANSFER | \$132,184 | \$224,362 | \$243,015 | \$417,629 |
| 24TH JUDICIAL DISTRICT DA FUND | | . , | | |
| Descentence poid by Counting, population figures | | | 0 agust | |
| Percentages paid by Counties: population figures a Goliad-21,61% (7,210 population) Refugio-22.13 | are from US Cens 3% (7,383 popula | | | opulation) |
| | 3 % (7,363 popula | | 56.26% (20,097 p | opulation |
| 82-182 | | | | |
| 401 Salary - Assistant District Attorneys | | 63,462 | \$67,980 | \$185,000 |
| 402 Salary - Secretaries | 41,137 | 40,098 | 72,846 | 76,643 |
| 403 Longevity - Assistant Prosecutors | 10,000 | 3,333 | 3,750 | 6,020 |
| 404 D. A. State Supplement | 2,874 | 3,657 | 2,912 | 2,912 |
| 405 Salary - Part-time Secretary | 20,322 | 21,112 | 0 | 0 |
| 409 Overtime/Comp Time Payout | 100 | 227 | 100 | 100 |
| 410 Social Security Taxes | 5,694 | 10,090 | 11,386 | 20,629 |
| 411 Group Health Insurance | 9,474 | 18,821 | 33,112 | 35,836 |
| 412 County Retirement | 4,866 | 9,781 | 11,006 | 20,442 |
| 413 Worker's Compensation | 23 | 48 | 213 | 135 |
| 414 Unemployment Contribution | 151 | 196 | 155 | 288 |
| PAYROLL SUB-TOTAL | \$94,641 | \$170,825 | \$203,460 | \$348,005 |
| 501 Office Supplies | \$3,482 | \$4,345 | \$4,000 | \$4,000 |
| 601 Contract Services | 28,597 | 29,684 | 50,000 | 50,000 |
| 608 Accounting and Auditing Fees | 2,500 | 2,500 | 3,000 | 3,000 |
| 611 Insurance and Bond Premiums | 0 | 249 | 300 | 0 |
| 612 Conferences, Dues and Travel | 2,674 | 3,682 | 4,000 | 4,000 |
| 644 Prosecutor Court Cost | | 0 | 1,500 | 2,500 |
| 661 Repair and Maintenance of Equipment | 0 | 0 | 250 | 250 |
| 707 Furniture and Equipment | 248 | 0 | 1,500 | 13,000 |
| 927 Contingent and Uncommitted | | 0 | 1,500 | 0 |
| OTHER SUB-TOTAL | \$37,501 | \$40,460 | \$66,050 | \$76,750 |
| TOTAL APPROPRIATIONS 24TH JUDICIAL DISTRICT DA FUND | \$132,142 | \$211,285 | \$269,510 | \$424,755 |

24TH JUDICIAL DISTRICT DA FUND

DeWitt County, Texas Budgeted Revenues and Appropriations for the 2019 Fiscal Year Juvenile Probation State Aid - A Grant

| | 2016 | 2017 | 2018 | 2019 |
|---|-----------|-----------|-----------|-----------|
| Line Item and Description | Actual | Actual | Adopted | Requested |
| 83-100 | | | | |
| 330 State Aid - A Grant | \$210,621 | \$212,793 | \$214,880 | \$216,966 |
| 331 Grant R Region | | 9,942 | 9,942 | 0 |
| 332 GYSD Mini Grant | | 150 | 0 | 0 |
| TOTAL REVENUES | \$210,621 | \$222,885 | \$224,822 | \$216,966 |
| STATE AID - A GRANT | | | | |
| 83-183 | | | | |
| 401 Salary - Chief Juvenile Probation Officer | \$35,769 | \$0 | \$18,148 | \$0 |
| 402 Salary - Juvenile Probation Office Assistants | 37,382 | 72,511 | 50,000 | 50,909 |
| 403 Salary - Juvenile Probation Officer | 29,029 | 0 | 0 | 0 |
| 410 Social Security Taxes | | 5,547 | 0 | 0 |
| 411 Group Health Insurance | | 20,486 | 0 | 0 |
| 412 County Retirement | | 5,743 | 0 | 0 |
| 413 Worker's Compensation | | 196 | 0 | 0 |
| 414 Unemployment | | 131 | 0 | 0 |
| PAYROLL SUB - TOTAL | \$102,180 | \$104,614 | \$68,148 | \$50,909 |
| 501 Office Supplies | \$3,000 | \$2,274 | \$0 | \$0 |
| 503 Vehicle Fuel and Lubricants | 1,500 | 0 | 0 | 0 |
| 600 Professional Services | 5,500 | 5,500 | 6,000 | 5,500 |
| 601 Contract Services | 3,600 | 3,600 | 3,600 | 3,600 |
| 611 Insurance and Bond Premiums | 490 | 943 | 800 | 1,000 |
| 650 Telephone | 3,500 | 4,812 | 0 | 0 |
| 651 Utilities | 4,110 | 4,107 | 0 | 0 |
| 801 Counseling Services | 28,576 | 7,869 | 65,044 | 65,442 |
| 803 Pre-Adjudication Detention | 25,634 | 30,997 | 20,000 | 40,515 |
| 805 Post-Adjudication Residential | | 45,127 | 48,288 | 50,000 |
| 806 Mental Health Assessments | | 2,950 | 3,000 | 0 |
| 807 GYSD Mini Grant | | 150 | 0 | 0 |
| 808 Grant R Region | | 9,942 | 9,942 | 0 |
| 810 Counseling Services | 30,531 | 0 | 0 | |
| 927 Contingent & Uncommitted | | 2,000 | 0 | |
| OTHER SUB-TOTAL | \$106,441 | \$120,271 | \$156,674 | \$166,057 |
| TOTAL APPROPRIATIONS | \$208,621 | \$224,885 | \$224,822 | \$216,966 |
| STATE AID - A GRANT | | | | |

DeWitt County, Texas Budgeted Revenues for the 2019 Fiscal Year Juvenile Probation Fund

| | 2016 | 2017 | 2018 | 2019 |
|--|-----------|-----------|-----------|-----------|
| Line Item and Description | Actual | Actual | Adopted | Requested |
| 84-100 | | | | |
| 410 Juvenile Probation Officer - Fees of Office | \$2,219 | \$716 | \$500 | \$700 |
| 600 Interest Earnings | 1,250 | 1,448 | 1,200 | 1,000 |
| 614 Youth Program - Donations | 2,565 | 0 | 0 | 0 |
| 650 Refunds - Expenses | 358 | 22 | 0 | 0 |
| 660 Miscellaneous Income | 0 | 92 | 0 | 0 |
| 690 Sale of Surplus Equipment | 0 | 0 | 0 | 0 |
| 950 DeWitt County Contribution | 266,407 | 285,700 | 286,202 | 275,000 |
| | | | | |
| TOTAL REVENUES AND TRANSFER JUVENILE PROBATION FUND | \$272,799 | \$287,978 | \$287,902 | \$276,700 |

DeWitt County, Texas Budgeted Revenues for the 2019 Fiscal Year Juvenile Probation Fund

| | 2016 | 2017 | 2018 | 2019 |
|---|-----------|-----------|-----------|-----------|
| Line Item and Description | Actual | Actual | Adopted | Requested |
| 84-184 | | | | |
| 401 Salary - Chief Juvenile Probation Officer | \$15,611 | \$60,460 | \$44,114 | \$64,118 |
| 402 Salary - Juvenile Probation Office Assistants | 35,753 | -9,196 | 19,962 | 21,498 |
| 403 Salary - Juvenile Probation Officer | 13,663 | 41,353 | 43,503 | 45,246 |
| 409 Overtime/Comp Time Payout | 4,847 | 60 | 0 | 0 |
| 410 Social Security Taxes | 12,765 | 7,089 | 13,443 | 13,905 |
| 411 Group Health Insurance | 33,913 | 16,309 | 45,404 | 35,836 |
| 412 County Retirement | 13,190 | 7,198 | 13,707 | 14,178 |
| 413 Worker's Compensation | 437 | 972 | 1,180 | 1,854 |
| 414 Unemployment Contribution | 409 | 132 | 193 | 200 |
| PAYROLL SUB-TOTAL | \$130,588 | \$124,377 | \$181,506 | \$196,835 |
| 501 Office Supplies | \$4,629 | \$525 | \$2,500 | \$2,500 |
| 503 Vehicle Fuel and Lubricants | 416 | 2,921 | 5,000 | 5,000 |
| 530 Juvenile Supplies | | 0 | 500 | 500 |
| 612 Conferences, Dues and Travel | 5,730 | 5,191 | 6,000 | 6,000 |
| 650 Telephone | 1,221 | 851 | 5,000 | 6,000 |
| 651 Utilities | 716 | 584 | 4,000 | 4,500 |
| 661 Repair and Maintenance of Equipment | 10,807 | 4,454 | 6,000 | 5,000 |
| 690 Miscellaneous Services and Charges | 300 | 0 | 0 | 0 |
| 706 Motor Vehicle | | 0 | 38,000 | 0 |
| 707 Furniture and Equipment | 0 | 0 | 0 | 0 |
| 801 Counseling Services | 6,134 | 0 | 15,000 | 0 |
| 802 Detention/Residential Medical | 2,629 | 2,033 | 3,000 | 3,000 |
| 803 Pre-Adjudication Detention | 150,683 | 35,913 | 40,000 | 40,000 |
| 804 Youth Expenses | 2,652 | 0 | 0 | 0 |
| 805 Post Adjudication Residential | | 62,759 | 20,000 | 30,000 |
| 810 Counseling Services | 7,992 | 12,088 | 0 | 0 |
| 814 Youth Program Expenses from Donations | 1,871 | 2,837 | 0 | 0 |
| OTHER SUB-TOTAL | \$195,780 | \$130,156 | \$145,000 | \$102,500 |
| TOTAL APPROPRIATIONS JUVENILE PROBATION FUND | \$326,368 | \$254,533 | \$326,506 | \$299,335 |

DeWitt County, Texas Budgeted Revenues for the 2019 Fiscal Year County Buildings and Equipment Fund

| | 2016 | 2017 | 2018 | 2019 |
|--|----------|----------|-----------|-----------|
| Line Item and Description | Actual | Actual | Adopted | Requested |
| 88-100 | | | | |
| 600 Interest Earnings | \$2,907 | \$3,484 | \$2,000 | \$3,000 |
| 641 Insurance Recovery | 0 | 0 | 0 | 0 |
| 660 Miscellaneous Income | 0 | 0 | 0 | 0 |
| 925 General Fund Contribution | 37,000 | 37,000 | 37,000 | 100,000 |
| TOTAL REVENUES AND TRANSFER | \$39,907 | \$40,484 | \$39,000 | \$103,000 |
| COUNTY BUILDINGS AND EQUIPMENT | | | | |
| | | | | |
| 88-188 | | | | |
| 505 Repair and Maintenance Supplies | \$0 | \$0 | \$2,000 | \$5,000 |
| 649 Relocation Expenses | \$0 | \$0 | \$0 | \$100,000 |
| 657 Repairs and Maintenance of Buildings | 51,481 | 13,037 | 100,000 | 100,000 |
| 659 Repair and Maintenance of Museum | 0 | 0 | 0 | 75,000 |
| 690 Miscellaneous Services and Charges | 0 | 0 | 0 | 0 |
| 707 Furniture and Equipment | 0 | 0 | 0 | 0 |
| 927 Contingent and Uncommitted | 0 | 0 | 0 | 100,000 |
| TOTAL APPROPRIATIONS | \$51,481 | \$13,037 | \$102,000 | \$380,000 |
| COUNTY BUILDINGS AND EQUIPMENT FUND | | | | |

DeWitt County, Texas Budgeted Revenues for the 2019 Fiscal Year Indigent Health Care Fund

| | 2016 | 2017 | 2018 | 2019 |
|---|-----------|-----------|-----------|-----------|
| Line Item and Description | Actual | Actual | Adopted | Requested |
| 89-100 | | | | |
| 120 Delinquent Ad Valorem Taxes | \$9,440 | \$4,521 | \$3,500 | \$200 |
| 130 Ad Valorem Taxes | 538,522 | 20,956 | 0 | 220,707 |
| 331 State Payment | 0 | 0 | 0 | 0 |
| 600 Interest Earnings | 10,308 | 9,844 | 4,000 | 4,000 |
| 660 Miscellaneous Income | 121 | 20 | 0 | 0 |
| TOTAL REVENUES | \$558,391 | \$35,341 | \$7,500 | \$224,907 |
| INDIGENT HEALTH CARE FUND | | | | |
| 89-189 | | | | |
| 401 Salary - Coordinator | \$6,299 | \$4,200 | \$11,232 | \$11,569 |
| 410 Social Security Taxes | 482 | 321 | 859 | 885 |
| 412 County Retirement | 497 | 329 | 877 | 904 |
| 413 Worker's Compensation | 30 | 10 | 28 | 32 |
| 414 Unemployment Contribution | 16 | 7 | 12 | 13 |
| PAYROLL SUB-TOTAL | \$7,324 | \$4,867 | \$13,008 | \$13,403 |
| 501 Office Supplies | \$170 | \$132 | \$250 | \$200 |
| 612 Conferences, Dues and Travel | 1,402 | 1,221 | 2,500 | 2,500 |
| 637 Claims Service | 12,892 | 12,945 | 13,500 | 13,500 |
| 650 Telephone | 600 | 600 | 600 | 600 |
| 661 Repair and Maintenance of Equipment | 0 | 30 | 250 | 250 |
| 707 Furniture and Equipment | 0 | 0 | 300 | 300 |
| 831 Mental Health Care | 37,198 | 37,198 | 37,198 | 37,198 |
| 833 Physicians | 31,226 | 35,664 | 40,000 | 40,189 |
| 834 Prescriptions | 48,546 | 38,215 | 42,000 | 30,593 |
| 835 Optional Services | 0 | 2,324 | 2,802 | 50,000 |
| 836 Hospitals | 159,420 | 270,164 | 250,000 | 272,422 |
| OTHER SUB-TOTAL | \$291,454 | \$398,493 | \$389,400 | \$447,752 |
| TOTAL APPROPRIATIONS INDIGENT HEALTH CARE FUND | \$298,778 | \$403,360 | \$402,408 | \$461,155 |

DeWitt County, Texas

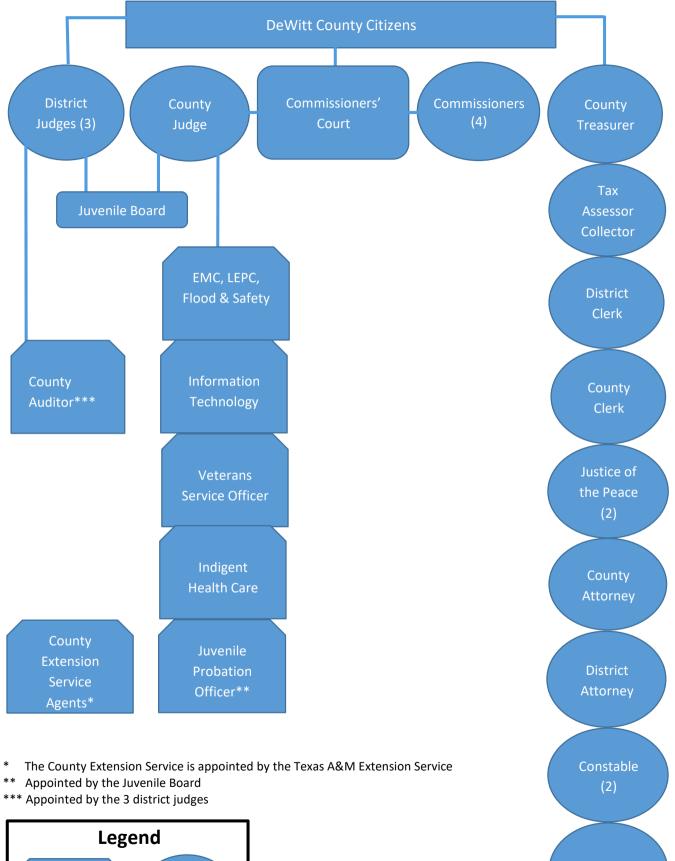
Budgeted Revenues for the 2019 Fiscal Year County Attorney Pre-Trial Intervention Program

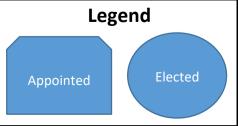
| | 2016 | 2017 | 2018 | 2019 |
|---|---------------------------|----------|----------------------|-----------------------|
| Line Item and Description | Actual | Actual | Adopted | Requested |
| 92-100 | * • • • • • • | A | * • • • • • • | ^ |
| 350 Pre-Trial Intervention Program Fees | \$63,360 | \$51,050 | \$60,000 | \$70,000 |
| | \$ \$\$\$ \$\$\$\$ | | \$ 00,000 | A------------- |
| | \$63,360 | \$51,050 | \$60,000 | \$70,000 |
| COUNTY ATTORNEY PRE-TRIAL INTERVENTI | ON PROGRAM | | | |
| 92-192 | | | | |
| 401 Salary - County Attorney's Investigator | \$45,034 | \$44,694 | \$46,060 | \$47,442 |
| 409 Overtime/Comp Time Payout | \$0 | \$0 | \$0 | \$2,000 |
| 410 Social Security Taxes | 3,445 | 3,419 | 3,524 | 3,629 |
| 411 Group Health Insurance | 9,474 | 10,258 | 11,351 | 8,959 |
| 412 County Retirement | 3,560 | 3,501 | 3,597 | 3,705 |
| 413 Worker's Compensation | 16 | 17 | 18 | 24 |
| 414 Unemployment Contribution | 110 | 71 | 51 | 52 |
| PAYROLL SUB-TOTAL | \$61,639 | \$61,960 | \$64,601 | \$65,811 |
| 501 Office Supplies | \$0 | \$371 | \$1,000 | \$1,000 |
| 607 Data Processing Service | 983 | 980 | 1,500 | 1,500 |
| 612 Conferences, Dues and Travel | 1,685 | 1,969 | 2,000 | 2,500 |
| 642 Mileage Reimbursement - Investigations | 0 | 47 | 1,000 | 1,000 |
| 707 Furniture & Equipment | 490 | | | 0 |
| | | | | |
| OTHER SUB-TOTAL | \$3,158 | \$3,367 | \$5,500 | \$6,000 |
| TOTAL APPROPRIATIONS | \$64,797 | \$65,327 | \$70,101 | \$71,811 |
| COUNTY ATTORNEY PRE-TRIAL INTERVENTI | ON PROGRAM | | · • | |

DeWitt County, Texas Budgeted Revenues for the 2019 Fiscal Year North Cuero Watershed

| | 2016 | 2017 | 2018 | 2019 |
|--|--------------|--------------|--------------------|---------------------|
| Line Item and Description | Actual | Actual | Adopted | Requested |
| 98-100 | | | | |
| 350 DeWitt County Contribution | \$40,000 | \$10,000 | \$10,000 | \$2,500 |
| 356 City of Cuero Contribution | 40,000 | 10,000 | 10,000 | 2,500 |
| 357 Drainage District No. 1 Contribution | 40,000 | 10,000 | 10,000 | 2,500 |
| 361 TSSWCB Grant | 17 | 0 | 0 | 0 |
| 600 Interest Earnings | 4,117 | 4,960 | 2,500 | 2,500 |
| 660 Miscellaneous Income | 0 | 0 | 0 | 0 |
| TOTAL REVENUES | | | | |
| NORTH CUERO WATERSHED | \$124,134 | \$34,960 | \$32,500 | \$10,000 |
| 98-198 | | | | |
| 501 Office Supplies | \$0 | \$0 | \$100 | \$0 |
| 503 Vehicle Fuel and Lubricants | 0 | 0 | 1,000 | 0 |
| 510 Hand Tools | 0 | 0 | 0 | 0 |
| 600 Professional Services | | 2,403 | 10,000 | 10,000 |
| 601 Contract Services | 39,158 | 11,890 | 100,000 | 100,000 |
| 611 Insurance and Bond Premiums | | | | 1,000 |
| 612 Conferences, Dues and Travel | 0 | 0 | 500 | 500 |
| 661 Repair and Maintenance | 0 | 0 | 225,000 | 100,000 |
| 690 Miscellaneous Services and Charges | 0 | 1,960 | 3,000 | 0 |
| 705 Fencing | 1,300 | 7,675 | 15,000 | 15,000 |
| 927 Contingent and Uncommitted | 0 | 0 | 5,000 | 5,000 |
| TOTAL APPROPRIATIONS | | | | |
| TOTAL NORTH CUERO WATERSHED | \$40,458 | \$23,928 | \$359,600 | \$231,500 |
| | | | 404 000 007 | \$22.050.005 |
| TOTAL BUDGET REVENUES/TRANSFERS | \$56,876,483 | \$45,404,981 | \$31,982,025 | \$38,352,005 |
| TOTAL BUDGET APPROPRIATIONS/TRANS. | \$61,432,345 | \$45,806,467 | \$41,683,985 | \$46,230,801 |

DeWitt County Organizational Chart





County Officials DeWitt County, Texas

| Daryl L. Fowler | County Judge | | |
|-------------------------|-------------------------------|--|--|
| Curtis G. Afflerbach | | | |
| James B. Pilchiek, Sr | Commissioner, Precinct 2 | | |
| James Kaiser | Commissioner, Precinct 3 | | |
| Richard Randle | | | |
| Raymond H. Reese | County Attorney | | |
| Natalie Carson | County Clerk | | |
| Susan C. Dreyer | | | |
| Carol Ann Martin | County Treasurer | | |
| Carl Bowen | Sheriff | | |
| Peggy Mayer | | | |
| Blanca McBride | | | |
| Kelly Phelps | Constable, Precinct 1 | | |
| Steve Wehlmann | Constable, Precinct 2 | | |
| Robert Lassmann | District Attorney | | |
| Tabeth M. Gardner | District Clerk | | |
| Jack W. Marr | 24th Judicial District Judge | | |
| Kemper Stephen Williams | 135th Judicial District Judge | | |
| Robert E. Bell | 267th Judicial District Judge | | |
| Carrie Rea | County Auditor | | |